# FY 2025 General Fund Analysis and Treasurer's Monthly Reports February 18, 2025



# For the Month Ending January 31, 2025

Prepared by: Karen Ervin Treasurer/CFO

# **SECTION I**

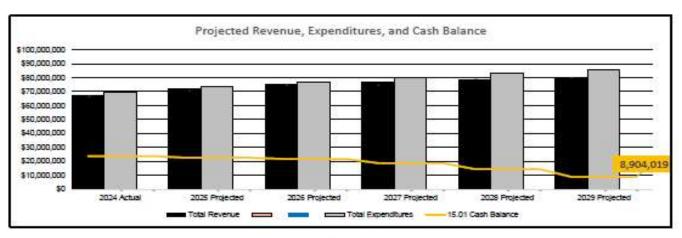
Five Year Forecast (November 30, 2024) General Fund Variance Analysis: Cash, Revenue, & Expenditure



#### Five-Year Forecast (FY 2025 - FY 2029)

#### LEBANON CITY SCHOOL DISTRICT - WARREN COUNTY

November, 2024 Forecast Summary Lebenon City School District



Note: Cash balance (Line 7.020) plus any existing levy modeled as renewed or new during the forecast.

inancial Forecast	Fiscal Year 2025	Fiscal Year 2026	Fiscal Year 2027	Fiscal Year 2028	Fiscal Year 2029
Beginning Balance (Line 7.010) Plus Renewal/New Levies Modeled	23,839,590	22,744,202	21,817,682	18,785,567	14,510,651
+ Revenue	72,109,083	75,539,192	76,827,196	78,707,214	80,350,926
+ Proposed Renew/Replacement Levies	I HARRISH AND		100 March 100 Co.		50:00000000000000000000000000000000000
+ Proposed New Levies	\$3	20	27	25	28
- Expenditures	(73,204,471)	(75,465,712)	(79,859,311)	(82,982,130)	(85,957,558)
= Revenue Surplus or Deficit	(1,095,388)	(926,520)	(3,032,115)	(4,274,915)	(5,606,632
Line 7.020 Ending Balance with renewal/new levies	22,744,202	21,817,682	18,785,567	14,510,651	8,904,019

Analysis Without Renewal Levies Included:					
Revenue Surplus or Deficit w/o Levies	(1,095,388)	(926,520)	(3,032,115)	(4.274.915)	(5,606,632)
Ending Balance w/o Levies	22,744,202	21,817,682	18,785,567	14,510,651	8,904,019

In FY 2025 a revenue shortfall is expected. This means that expenditures are expected to be greater than revenue by \$1,095,388 in FY 2025. By the last year of the forecast, FY 2029, the district is expected to have a revenue shortfall where expenditures are projected to be greater than revenue by \$5,606,632. The district would need to out its FY 2029 projected expenses by 6.52% in order to balance its budget without additional revenue.

The district's cash balance is positive at year-end in FY 2025 and is projected to worsen by FY 2029. A worsening cash balance can erode the district's financial stability over time.

Ohio adopted the Fair School Funding Plan (FSFP) in FY 2022. The plan was continued with increasing phase-in of the formula results. In FY 2024 the per pupil base cost caclulations were updated from FY 2018 cost data to FY 2022. For Lebanon City School District the calculated Base Cost total is \$40,421,281 in FY 2024. The state's share of the calculated Base Cost total is \$7,832,143 or \$1,650 per pupil.

# COMPARISON OF CASH BALANCES

January 31, 2025

Actual Cash Balance		\$17,957,370
Estimated Cash Balance		\$16,489,753
Variance From Estimate	OVER	\$1,467,617
Percent Variance From Estimate	OVER	8.90%
Previous Year Cash Balance		\$20,592,404
Current Encumbrances		\$3,626,721
Current Unencumbered Cash Balance		\$14,330,649
Current Days of Operating Cash (based of	71.45	

**DESCRIPTION:** General Fund cash balance as projected on 5-year financial forecast. Actual cash balance to determine number of days of operating cash.

113.40

36.50

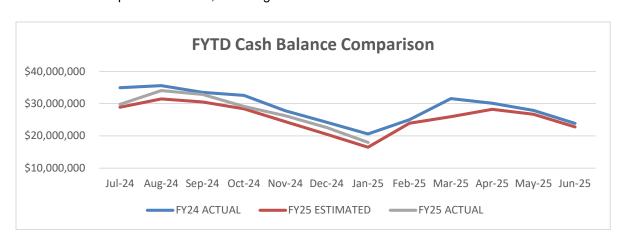
120.00

**COMMENTS:** Cash balance is trending higher than the forecast. This is primarily related to personnel costs, including benefits.

Estimated Fiscal Year End Days of Operating Cash

Minimum General Fund Cash Balance Threshold per Fiscal Policy

Future Goal for General Fund Cash Balance per Fiscal Policy



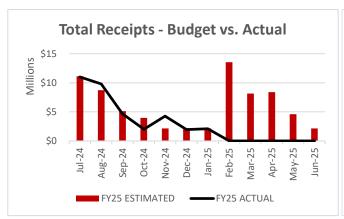
#### **COMPARISON OF TOTAL RECEIPTS**

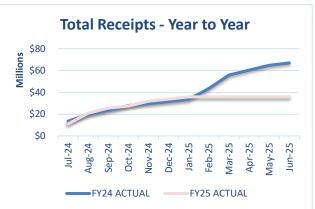
January 31, 2025

		Monthly		Fiscal Year 2025 Year-to-Date
Actual Receipts		\$2,075,388		\$35,734,039
Estimated Receipts		\$2,130,396		\$35,352,774
Variance From Estimate	UNDER	(\$55,008)	OVER	\$381,265
Variance From Estimate	UNDER	-2.58%	OVER	1.08%
A		<b>\$4.005.004</b>		200 405 000
Actual Prior Year		\$1,995,221		\$33,495,306
Total Fiscal Year 2025 Estir	nate			\$72,109,084
Percent Of Total Estimate F	Received			49.56%
Percent Of Budget Year Completed		7	month(s)	58.33%

**DESCRIPTION:** This category consists of all General Fund revenues contained within this report.

**COMMENTS:** Total receipts are trending in line with the forecast.





#### **COMPARISON OF LOCAL TAXES**

January 31, 2025

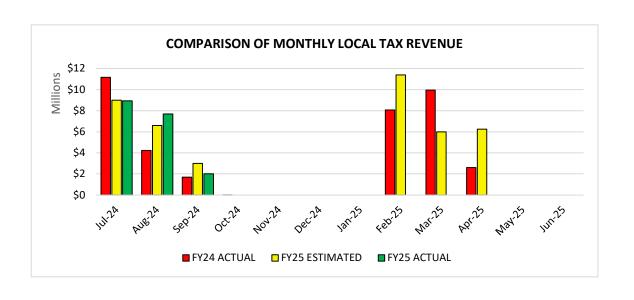
		Monthly			Fiscal Year 2025 Year-to-Date
Actual Tax Receipts			\$0		\$18,628,764
Estimated Tax Receipts			\$0		\$18,600,000
			7.		<b>4</b> .0,000,000
Variance From Fatimate	OVER		ΦO	OVER	<b>\$20.764</b>
Variance From Estimate	OVER		\$0	OVER	\$28,764
Variance From Estimate	OVER	#DIV/0!		OVER	0.15%
Actual Prior Year			\$0		\$17,097,646
Total Fiscal Year 2025 Estin	nate				\$42,249,431
Percent Of Total Estimate R	eceived				44.09%
Percent Of Budget Year Cor	mpleted		<b>7</b> i	month(s)	58.33%

**DESCRIPTION:** This category consists of real and personal property taxes. Real property taxes are received

in September and April with advances being available the two months prior to settlement.

Personal Property taxes are received in October and June.

**COMMENTS:** Total receipts are trending in line with the forecast.



#### **COMPARISON OF STATE ROLLBACK**

January 31, 2025

		Monthly			Fiscal Year 2025 Year-to-Date
Actual State Receipts			\$0		\$1,933,416
Estimated State Receipts		•	\$0		\$1,840,000
Variance From Estimate	OVER		\$0	OVER	\$93,416
Variance From Estimate	OVER	#DIV/0!		OVER	5.08%
Astual Drian Vacu			<b>ው</b>		¢4 000 74¢
Actual Prior Year			\$0		\$1,882,716
Total Fiscal Year 2025 Estimate					\$4,294,893
Percent Of Total Estimate Received					45.02%
Percent Of Budget Year Completed			<b>7</b> n	nonth(s)	58.33%

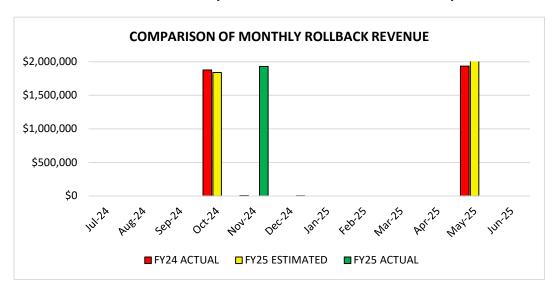
**DESCRIPTION:** This category consists of homestead/rollback and \$10,000 exemptions received once

for the \$10,000 exemption. Rollback is paid by the State of Ohio around November

and May.

**COMMENTS:** 

Total receipts are trending higher than the forecast. The State payment was more than we received last year, so more than the estimate for this year.



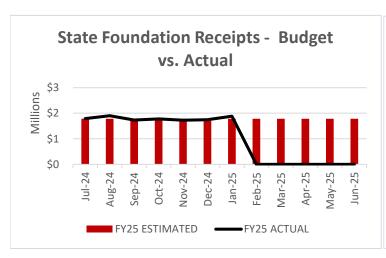
#### **COMPARISON OF STATE FOUNDATION**

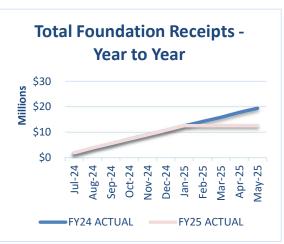
January 31, 2025

		Monthly		Fiscal Year 2025 Year-to-Date
Actual State Receipts		\$1,884,089		\$12,551,890
Estimated State Receipts		\$1,779,827		\$12,458,789
Variance From Estimate	OVER	\$104,262	OVER	\$93,101
Variance From Estimate	OVER	5.86%	OVER	0.75%
Actual Prior Year		¢4 950 246		¢10 117 F21
Actual Prior Fear		\$1,850,316		\$12,447,534
Total Fiscal Year 2025 Estimat	e			\$21,357,928
Percent Of Total Estimate Rec	eived			58.77%
Percent Of Budget Year Comp	leted	7 month(s)		58.33%

**DESCRIPTION:** This category consists of unrestricted and restricted state aid.

**COMMENTS:** Total receipts are trending in line with the forecast.





#### **COMPARISON OF OTHER REVENUES**

January 31, 2025

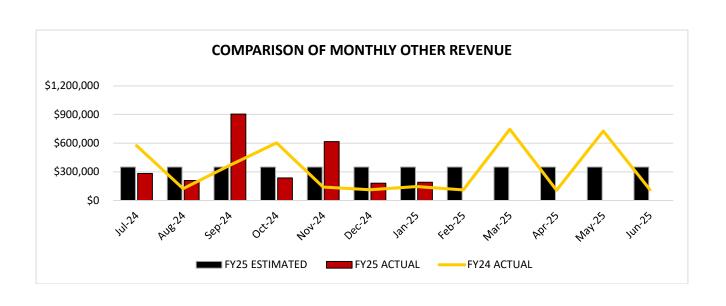
		Monthly		Fiscal Year 2025 Year-to-Date
Actual Other Receipts		\$191,299		\$2,619,969
Estimated Other Receipts		\$350,569		\$2,453,985
Variance From Estimate	UNDER	(\$159,270)	OVER	\$165,984
Variance From Estimate	UNDER	-45.43%	OVER	6.76%
		<b>*</b>		<b>***</b>
Actual Prior Year		\$144,905		\$2,067,410
Total Fiscal Year 2025 Estimate				\$4,206,832
Percent Of Total Estimate Received				62.28%
Percent Of Budget Year Completed	d	7	month(s)	58.33%

**DESCRIPTION:** This category consists of advances-in, transfers-in, notes received, other state sources,

tuition, rent, sale of assets, and other miscellaneous revenues.

**COMMENTS:** Total receipts are trending more than the forecast. The majority of this increase was due

to a catch-up payment for TIF revenue.



#### **COMPARISON OF TOTAL EXPENDITURES**

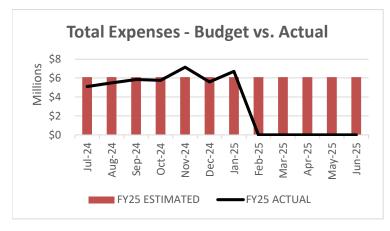
January 31, 2025

		Monthly		Fiscal Year 2025 Year-to-Date
		•		
Actual Expenditures		\$6,694,513		\$41,616,258
Estimated Expenditures		\$6,100,373		\$42,702,611
·				
Variance From Estimate	OVER	\$594,140	UNDER	(\$1,086,353)
Variance From Estimate	OVER	9.74%	UNDER	-2.54%
Actual Prior Year		\$5,634,956		\$39,122,440
Total Fiscal Year 2025 Estimate				\$73,204,471
Percent Of Total Estimate Spent				56.85%
Percent Of Budget Year Comp	leted	7	month(s)	58.33%

**DESCRIPTION:** This category consists of all expenditures contained within this report.

**COMMENTS:** 

FYTD expenditures are trending less than the forecast. We modified the five-year forecast to reflect decreased costs for the insurance renewal that will start occurring in December.





#### **COMPARISON OF WAGE EXPENDITURES**

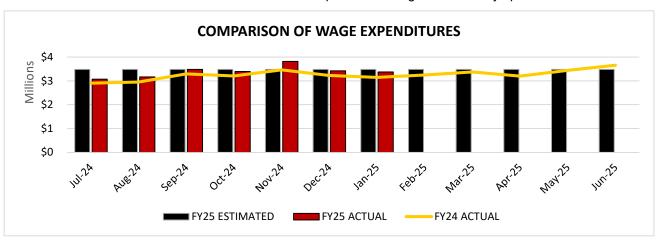
January 31, 2025

		Monthly		Fiscal Year 2025 Year-to-Date
Actual Wage Expenditures		\$3,376,667		\$23,734,953
Estimated Wage Expenditures		\$3,479,143		\$24,354,001
Variance From Estimate	UNDER	(\$102,476)	UNDER	(\$619,048)
Variance From Estimate	UNDER	-2.95%	UNDER	-2.54%
Actual Prior Year		\$3,145,096		\$22,185,729
Total Fiscal Year 2025 Estimate				\$41,749,710
Percent Of Total Estimate Spent				56.85%
Percent Of Budget Year Complet	<b>7</b> r	58.33%		
Percent of Wage Expenditures to	66.42%			
Percent of Wage Expenditures to	57.03%			
Total Percent of Wages & Fringes to Expenditures				80.14%

**DESCRIPTION:** This category consists of regular wages, substitute wages, and supplementals, etc.

**COMMENTS:** 

FYTD expenditures are trending less than the forecast. In reviewing the five-year forecast, we believe the projection reflects current cash flows, so we will continue to monitor this trend to determine potential changes for the May update.



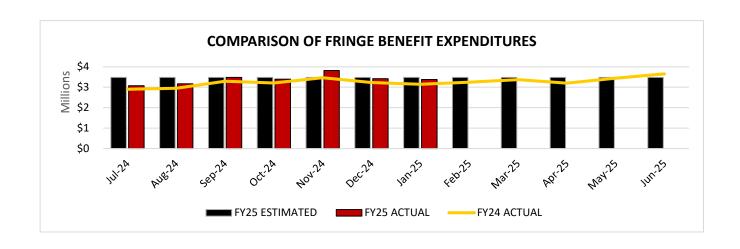
## COMPARISON OF FRINGE BENEFIT EXPENDITURES

January 31, 2025

		Monthly		Fiscal Year 2025 Year-to-Date
Actual Fringe Benefit Expenditu	ıres	\$1,503,393		\$9,615,288
Estimated Fringe Benefit Exper	nditures	\$1,365,096		\$9,555,672
Variance From Estimate	OVER	\$138,297	OVER	\$59,616
Variance From Estimate	OVER	10.13%	OVER	0.62%
Actual Prior Year		\$1,416,741		\$9,244,413
Total Fiscal Year 2025 Estimate	е			\$16,381,146
Percent Of Total Estimate Sper	nt			58.70%
Percent Of Budget Year Compl	eted	7	month(s)	58.33%
Percent of Fringe Benefits to Ro Total Percent of Wages & Fring				26.91% 93.33%
				·
Percent of Fringe Benefits to To	•			23.10%
Total Percent of Wages & Fring	es to Expenditur	es		80.14%

**DESCRIPTION:** This category consists of employee insurance programs, retirement, Medicare, etc.

**COMMENTS:** FYTD expenditures are trending in line with the forecast.



## COMPARISON OF PURCHASED SERVICE EXPENDITURES

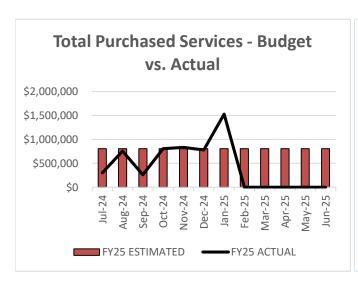
January 31, 2025

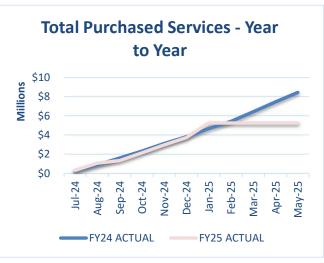
		Monthly		Fiscal Year 2025 Year-to-Date
Actual Service Expenditures		\$1,527,418		\$5,256,963
Estimated Service Expenditures		\$804,238		\$5,629,666
Variance From Estimate	OVER	\$723,180	UNDER	(\$372,703)
Variance From Estimate	OVER	89.92%	UNDER	-6.62%
Actual Prior Year		\$851,826		\$4,659,810
Total Fiscal Year 2025 Estimate				\$9,650,851
Percent Of Total Estimate Spent				54.47%
Percent Of Budget Year Completed		7	month(s)	58.33%

**DESCRIPTION:** This category consists of contract services, utilities, lease purchase costs, repairs, etc.

**COMMENTS:** 

FYTD expenditures are trending less than the forecast. We will continue to monitor these expenses though we anticipate that this is a timing issue with need for services. We will update the May forecast if needed.





## COMPARISON OF SUPPLIES & MATERIAL EXPENDITURES

January 31, 2025

		Monthly		Fiscal Year 2025 Year-to-Date
Actual Material Expenditures		\$278,649		\$1,752,072
Estimated Material Expenditures		\$265,570		\$1,858,990
Variance From Estimate	OVER	\$13,079	UNDER	(\$106,918)
Variance From Estimate	OVER	4.93%	UNDER	-5.75%
Astro-I Drive Vess		<b>#404.740</b>		<b>\$4.577.705</b>
Actual Prior Year		\$184,748		\$1,577,725
Total Fiscal Year 2025 Estimate				\$3,186,844
Percent Of Total Estimate Spent				54.98%
Percent Of Budget Year Completed		7 :	month(s)	58.33%

**DESCRIPTION:** This category consists of office supplies and instructional supplies.

**COMMENTS:** FYTD expenditures are trending in line with the forecast.

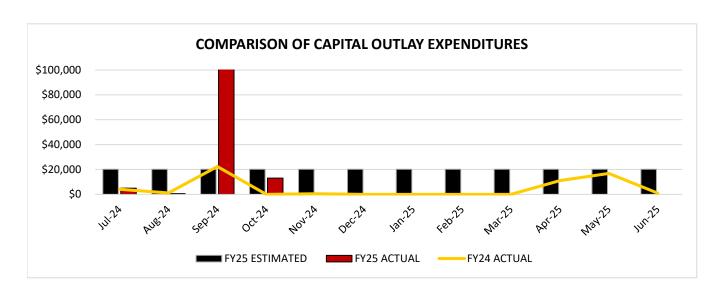


# COMPARISON OF EQUIPMENT & CAPITAL EXPENDITURES January 31, 2025

		Monthly		Fiscal Year 2025 Year-to-Date
Actual Equipment Expenditures		\$0		\$147,092
Estimated Equipment Expenditures		\$20,053		\$140,371
Variance From Estimate	UNDER	(\$20,053)	OVER	\$6,721
Variance From Estimate	UNDER	-100.00%	OVER	4.79%
Actual Prior Year		\$0		\$27,885
Actual Filol Teal		φυ		φ2 <i>1</i> ,003
Total Fiscal Year 2025 Estimate				\$240,640
Percent Of Total Estimate Spent				61.13%
Percent Of Budget Year Completed		7	month(s)	58.33%

**DESCRIPTION:** This category consists of new and replacement equipment, and capital outlay.

**COMMENTS:** FYTD expenditures are trending higher than the forecast. Capital expenditures are dependent upon need, so costs tend to be inconsistent throughout the year.



#### **COMPARISON OF ALL OTHER EXPENDITURES**

January 31, 2025

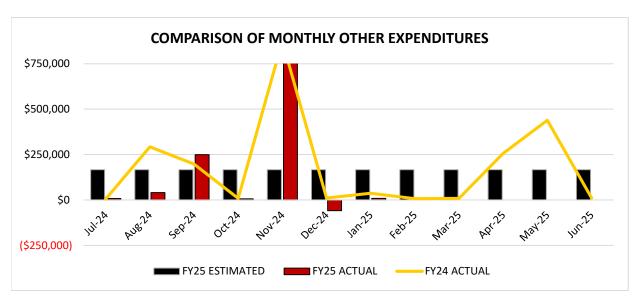
		Monthly		Fiscal Year 2025 Year-to-Date
Actual Other Expenditures		\$8,385		\$1,109,890
Estimated Other Expenditures		\$166,273		\$1,163,911
Variance From Estimate	UNDER	(\$157,888)	UNDER	(\$54,021)
Variance From Estimate	UNDER	-94.96%	UNDER	-4.64%
Actual Prior Year		\$36,546		\$1,426,877
Total Fiscal Year 2025 Estima	te			\$1,995,280
Percent Of Total Estimate Spe	ent			55.63%
Percent Of Budget Year Comp	oleted	7	month(s)	58.33%

**DESCRIPTION:** This category consists of advances, transfers, contingencies, auditor/treasurer fees,

county board deductions, etc.

**COMMENTS:** FYTD expenditures are trending more than the forecast. This expenditure group is

volatile and occurs randomly throughout the year.



# **SECTION II**

# Fiscal Policy



#### LEBANON CITY SCHOOL DISTRICT

#### **Fiscal Policy**



#### 1. Structurally Balanced Budget

The annual Operating Budget will be structurally balanced throughout the budget process. Recurring revenues will equal or exceed recurring expenditures in both the proposed and adopted Operating Budgets. If a structural imbalance occurs, a plan will be developed by the Superintendent and Treasurer to bring the budget back into structural balance.

#### 2. Report on How the Budget Is Balanced

The District Superintendent and Treasurer shall report to the Board on how the budget is balanced with a concise narrative, and if the budget is not in balance, the Superintendent and Treasurer will clearly delineate why and present a plan of options for corrective action within 90 days of the initial report.

#### 3. General Fund Balance

The District shall maintain a General Fund Balance as follows:

- An unencumbered operating reserve equivalent to 10% (36.5 days of operating cash) or more of the General Fund's annual expenditure budget at fiscal year-end.
- The District will also only expend up to 100% of the District's annual available resources minus the prior year's reserve without board approval until an unencumbered operating reserve of 20% is met.

#### 4. Use of One-Time Resources

Once the General Fund budget is brought into structural balance, one-time resources such as proceeds from asset sales, debt refinancing, one-time grants, revenue windfalls, budget savings, and similar non-recurring revenues shall not be used for current or new operating expenses. Appropriate uses of one-time resources include establishing and rebuilding emergency and operating reserves, early retirement of debt, capital expenditures and other non-recurring expenditures.

#### 5. Accounting and Financial Reporting

The District will conform to generally accepted accounting principles as promulgated by Government Account Standards Board (GASB) and the Government Finance Officers Association (GFOA). Reporting will include the following:

- Interim Financial Reports: The Treasurer will prepare monthly financial reports for the Board of Education that analyze and evaluate the District's financial performance based upon the District's spending plan which is a month by month breakdown of anticipated revenues and expenditures for the entire fiscal year.
- Red Flag Exceptions: The Treasurer shall advise the Board of Education of significant negative or positive financial information as soon as he or she becomes aware of it and assesses the impact of the financial information on the District's financial situation.

#### 6. Grants

District Staff will identify, apply for and effectively administer federal, state, local and other grants, which address the District's priorities and policy objectives and provide a positive cost benefit to the District, as determined by the Superintendent or his/her designee.

#### 7. Financial Planning

The District shall develop a long-range financial plan that forecasts General Fund expenditures and revenues, which will include three years of history and five years of projections. The long-range financial plan will be updated and filed with the State of Ohio before every May 31st and October 31st. As part of the budget process, the Treasurer will advise the Board of potential long-range positive and negative trends along with an executive summary of those trends. The long-range financial plan should include an analysis of such factors as:

- State Revenue and Expenditure Impacts
- Legislative Issues Passed and Pending
- Real Estate Development Commercial and Residential
- Demographic Changes Effecting Student Population
- And Other Indicators Affecting Funding and Expenditures

#### 8. General Obligation Debt Limits

In keeping with the policy of fiscal responsibility, the District will stay within the General Assemblies debt limitations of nine percent of its tax valuation, except where allowed by law.

#### 9. Policy Annual Review

Each fiscal year, the District's Community Audit Advisory Committee (CAAC) will review/revise this policy and make recommendations to the Board of Education for adoption.

# **SECTION III**

Cash Summary Report (all funds)
Disbursement Summary Report
Lebanon CSD Bank Reconciliation Report
Lebanon CSD Payroll Reconciliation Report
Lebanon CSD Investment Report
Lebanon CSD Interest Earnings Report



Full Account Code	Description	Initial Cash	MTD Received	FYTD Received	MTD Expended	FYTD Expended	Fund Balance	Encumbrance	Unencumbered Balance
001-0000	General Fund	\$ 23,839,589.55	\$ 2,075,388.31	\$ 35,734,038.91	\$ 6,695,262.78	\$ 41,617,008.25	\$ 17,956,620.21	\$ 3,606,721.40	\$ 14,349,898.81
002-0000	Bond Retirement Fund	9,766,977.68	61,809.99	2,565,614.04	0.00	3,893,951.05	8,438,640.67	463,800.00	7,974,840.67
003-9008	Lebanon Athletic Facilities Improvements	1,914,344.10	5,633.34	24,855.44	1,500.00	1,788,402.76	150,796.78	0.00	150,796.78
003-9099	Capital Projects Fund	2,742,281.79	9,938.10	788,910.07	197,727.66	2,274,506.70	1,256,685.16	335,607.84	921,077.32
004-9000	Building Fund	46,114.94	345.99	1,148.53	0.00	0.00	47,263.47	0.00	47,263.47
004-9001	Energy Conservation Fund	9,994.32	0.00	0.00	0.00	0.00	9,994.32	0.00	9,994.32
004-9002	2013 Building Fund LFI	324,393.01	0.00	0.00	0.00	0.00	324,393.01	0.00	324,393.01
004-9003	Building Fund/LFI Interest	(5,697.71)	2,392.17	7,975.20	0.00	0.00	2,277.49	0.00	2,277.49
006-0000	Cafeteria Fund	911,949.60	157,156.36	1,041,713.80	174,702.54	1,385,765.72	567,897.68	306,750.49	261,147.19
007-9002	Coca-Cola Scholarship Fund	0.00	(1,200.00)	0.00	0.00	0.00	0.00	0.00	0.00
007-9003	Lebanon CSD Administration Scholarship Fund	1,553.73	247.15	316.26	0.00	0.00	1,869.99	0.00	1,869.99
007-9006	Dennis Barr Jeffery Memorial Scholarship Fund	122.31	0.48	3.67	0.00	0.00	125.98	0.00	125.98
007-9007	Audrey Aileen Kite Scholarship Fund	138,365.12	544.94	4,136.59	0.00	0.00	142,501.71	0.00	142,501.71
007-9009	Jarod Bennett Memorial Fund	607.20	2.39	18.15	0.00	0.00	625.35	0.00	625.35
007-9013	Donald L. Palmer Scholarship Fund	8,402.56	33.09	251.20	0.00	0.00	8,653.76	0.00	8,653.76
007-9016	Unclaimed Monies Fund	6,664.24	(14.00)	31,736.94	0.00	0.00	38,401.18	0.00	38,401.18
007-9017	Diversity and Achievement Scholarship	548.28	2.16	16.40	0.00	0.00	564.68	0.00	564.68
007-9019	Gloria Taylor Memorial Scholarship	12,009.75	47.30	359.05	0.00	0.00	12,368.80	0.00	12,368.80
007-9020	Misc. Scholarships	1,000.00	0.00	0.00	0.00	0.00	1,000.00	0.00	1,000.00
007-9021	LCS Board Scholarship Fund	0.00	201.92	503.12	0.00	0.00	503.12	0.00	503.12
007-9022	Pepsi Scholarship Fund	0.00	1,200.00	1,200.00	0.00	0.00	1,200.00	0.00	1,200.00
007-9100	Molly McCool Memorial Scholarship Fund	242.07	0.95	7.23	0.00	0.00	249.30	0.00	249.30
007-9101	Rosalee Satchell/Domino's Pizza Scholar. Fund	7,411.46	29.19	221.58	0.00	0.00	7,633.04	0.00	7,633.04
008-0000	Louisa Jurey Wright Scholarship Fund	15,790.94	62.21	474.12	0.00	0.00	16,265.06	0.00	16,265.06
008-9001	Michael Rourke Scholarship Fund	3,642.34	14.35	109.36	0.00	0.00	3,751.70	0.00	3,751.70
008-9002	Friends of Academics Scholarship Fund	103,839.85	409.12	3,117.75	0.00	0.00	106,957.60	0.00	106,957.60
008-9004	Ron LeFeber Memorial Scholarship Fund	6,288.65	25.94	492.05	0.00	0.00	6,780.70	0.00	6,780.70
009-9004	LJHS USS Fund	28,802.79	1,267.33	37,432.39	256.92	31,498.14	34,737.04	2,529.23	32,207.81
009-9005	LHS USS Fund	230,998.12	14,910.10	166,531.96	10,605.16	161,053.34	236,476.74	102,237.98	134,238.76
009-9006	Bowman USS Fund	4,714.45	583.00	37,361.75	0.00	36,784.88	5,291.32	247.00	5,044.32
009-9007	Berry USS Fund	2,233.10	435.00	18,476.75	2,186.05	26,680.06	(5,970.21)	1,444.07	(7,414.28)
009-9008	Donovan USS Fund	11,890.78	294.88	26,012.39	604.63	11,927.59	25,975.58	1,137.44	24,838.14

Full Account Code	Description	Initial Cash	MTD Received	FYTD Received	MTD Expended	FYTD Expended	Fund Balance	Encumbrance	Unencumbered Balance
009-9009	Art USS Fund	\$ 3.57	\$ 860.75	\$ 20,313.95	\$ 284.34	\$ 7,401.48	\$ 12,916.04	\$ 3,740.44	\$ 9,175.60
009-9010	Math Grades 6-8 USS	372.55	93.00	3,060.75	0.00	0.00	3,433.30	0.00	3,433.30
009-9011	Virtual Learning Supplies	7,543.10	0.00	0.00	0.00	0.00	7,543.10	0.00	7,543.10
010-9000	Classroom Facilities Project State Share	(478,279.29)	0.00	799,320.00	0.00	377,092.33	(56,051.62)	290,052.93	(346,104.55)
010-9001	Classroom Facilities Project Local Share	(88,314.34)	0.00	377,092.33	0.00	0.00	288,777.99	160,691.25	128,086.74
010-9900	Classroom Facilities State Share/Interest	333,229.87	0.00	23.78	0.00	0.00	333,253.65	0.00	333,253.65
010-9901	Classroom Facilities Local Share/Interest	1,772,051.30	2,129.54	4,630.66	0.00	0.00	1,776,681.96	0.00	1,776,681.96
018-9000	LJHS Neediest Kids of All	515.46	0.00	0.00	398.72	398.72	116.74	1.28	115.46
018-9001	Bowman Neediest Kids of All	2.38	0.00	2,000.00	693.36	1,193.74	808.64	280.62	528.02
018-9002	LJHS Morning Market	6,607.20	135.00	829.00	159.81	477.34	6,958.86	587.31	6,371.55
018-9003	Donovan Neediest Kids of All	829.98	0.00	1,500.00	0.00	575.61	1,754.37	424.39	1,329.98
018-9005	Berry Neediest Kids of All	181.97	0.00	1,000.00	0.00	441.95	740.02	658.05	81.97
018-9007	LJHS Teachers' Lounge	1,406.87	0.00	61.68	0.00	249.91	1,218.64	359.38	859.26
018-9009	LHS Media Center Fund	932.90	81.00	219.00	0.00	0.00	1,151.90	0.00	1,151.90
018-9010	Transportation Dept's Lounge	432.81	4.44	81.43	0.00	0.00	514.24	0.00	514.24
018-9011	Donovan Media Center	8,582.83	38.00	281.55	0.00	223.09	8,641.29	31.76	8,609.53
018-9013	Bowman Media Center	11,832.08	23.50	372.00	0.00	0.00	12,204.08	0.00	12,204.08
018-9015	LJHS Building Fund	13,019.12	54.87	3,634.88	0.00	2,126.23	14,527.77	779.25	13,748.52
018-9016	Camp Joy (Berry)	11,488.75	0.00	0.00	0.00	11,488.75	0.00	0.00	0.00
018-9019	Donovan Building Fund	586.14	11,367.90	15,132.93	1,124.06	11,239.88	4,479.19	5,520.89	(1,041.70)
018-9021	Bowman Building Fund - Student	29,520.35	8,284.81	10,440.41	767.74	16,498.22	23,462.54	1,180.00	22,282.54
018-9023	Berry Building Fund	4,935.41	9.94	12,843.06	1,112.63	6,536.70	11,241.77	1,572.86	9,668.91
018-9024	LHS Building Fund	11,365.00	342.47	10,485.44	457.60	10,395.63	11,454.81	4,079.94	7,374.87
018-9025	LHS Bridges	2,084.11	0.00	2,315.00	0.00	1,117.24	3,281.87	0.00	3,281.87
018-9027	LJHS Media Center	265.55	38.00	188.00	0.00	0.00	453.55	0.00	453.55
018-9028	Berry Media Center	4,198.32	0.00	65.67	0.00	0.00	4,263.99	1,089.70	3,174.29
018-9029	Ticket Sales Fund	6.48	0.00	0.00	0.00	0.00	6.48	0.00	6.48
018-9031	LJHS - Washington DC Trip	2,830.27	(80.00)	5,325.00	1,845.90	1,845.90	6,309.37	0.00	6,309.37
018-9032	LJHS - Harmon Civic Trust Red Ticket Program	891.37	0.00	2,000.00	349.00	808.35	2,083.02	716.65	1,366.37
018-9033	Bowman Book Program Fund	4,050.66	0.00	0.00	0.00	0.00	4,050.66	0.00	4,050.66
018-9034	Warrior Assistance Fund	1,750.00	1,125.00	1,125.00	0.00	0.00	2,875.00	0.00	2,875.00
018-9035	Technology Repair Fund	10,220.80	727.85	3,688.95	0.00	1,885.00	12,024.75	0.00	12,024.75
019-9002	Making Middle Schools Work Grant	315.00	0.00	0.00	0.00	0.00	315.00	0.00	315.00
019-9003	Greater Cincy Foundation Grant Learning Links	5.06	0.00	0.00	0.00	5.06	0.00	0.00	0.00
019-9005	Greater Cincy Foundation Grant Learning Links	12.18	0.00	0.00	0.00	12.18	0.00	0.00	0.00

Full Account Code	Description	Initial Cash N	ATD Received   F	YTD Received N	ATD Expended   F	YTD Expended	Fund Balance	Encumbrance   U	Jnencumbered Balance
019-9006	Warren County Board of Dev Disabilites Grant	\$ 0.00	\$ 0.00	\$ 50,000.00	\$ 0.00	\$ 10,721.46	\$ 39,278.54	\$ 0.00	\$ 39,278.54
019-9008	Donovan Economics Program Fund	107.24	0.00	0.00	0.00	107.24	0.00	0.00	0.00
019-9013	Marth Holden Jennings Grant - McAndrews	4,811.25	0.00	0.00	0.00	0.00	4,811.25	0.00	4,811.25
019-9014	Morning Movers Grant	73.33	0.00	2,500.00	0.00	2,356.49	216.84	418.51	(201.67)
019-9016	FUSE Grant - Donovan	4,400.00	0.00	0.00	0.00	0.00	4,400.00	0.00	4,400.00
019-9020	LEARNING LINKS GRANT - SENSORY BREAKS LHS	12.21	0.00	0.00	0.00	12.21	0.00	0.00	0.00
019-9022	Hope Squad, Suicide Prevention Grant	283.39	0.00	0.00	0.00	0.00	283.39	0.00	283.39
019-9027	High Schools That Work Mini Grant - LJHS	625.03	0.00	0.00	0.00	0.00	625.03	0.00	625.03
019-9028	Learning Links Grant - Career Tech	1,296.00	0.00	0.00	0.00	0.00	1,296.00	0.00	1,296.00
019-9029	High Schools That Work Mini Grant - LHS	1,000.00	0.00	0.00	0.00	0.00	1,000.00	0.00	1,000.00
022-9000	Volleyball Tournament Fund	3,992.00	0.00	2,375.00	0.00	158.00	6,209.00	0.00	6,209.00
022-9001	Boys Soccer Tournament Fund	277.00	0.00	0.00	0.00	277.00	0.00	0.00	0.00
022-9002	Girls Soccer Tournament Fund	0.00	0.00	0.00	0.00	130.00	(130.00)	0.00	(130.00)
022-9004	Wrestling Tournament Fund	1,687.00	0.00	0.00	0.00	1,687.00	0.00	0.00	0.00
022-9006	Softball Tournament Fund	559.00	0.00	0.00	0.00	0.00	559.00	0.00	559.00
022-9007	Football Tournament Fund	3,280.00	0.00	7,538.00	0.00	3,280.00	7,538.00	0.00	7,538.00
022-9010	Boys Lacrosse Tournament Fund	517.00	0.00	0.00	0.00	517.00	0.00	0.00	0.00
034-0000	Classroom Facilities Maintenance .5 Mill	995,270.32	4,311.49	250,263.41	27,132.00	656,990.06	588,543.67	47,977.00	540,566.67
200-9000	Junior Council on World Affairs	1,339.06	0.00	0.00	0.00	0.00	1,339.06	0.00	1,339.06
200-9001	LHS Art & Portfolio Club	164.94	0.00	0.00	0.00	0.00	164.94	0.00	164.94
200-9003	LHS Drama Club	12,474.38	0.00	0.00	2,939.33	2,939.33	9,535.05	3,260.67	6,274.38
200-9004	LHS French Club	362.22	0.00	0.00	0.00	0.00	362.22	0.00	362.22
200-9005	LHS Spanish Club	748.08	0.00	0.00	0.00	0.00	748.08	0.00	748.08
200-9006	LHS FCCLA	6,107.33	5,000.00	5,000.00	209.94	762.51	10,344.82	2,007.49	8,337.33
200-9007	LHS FBLA	3,639.40	0.00	15,975.00	0.00	5,310.00	14,304.40	0.00	14,304.40
200-9008	LHS National Honor Society	4,236.49	332.00	1,627.00	333.99	1,165.34	4,698.15	371.15	4,327.00
200-9011	LHS Recording Club	646.89	0.00	0.00	0.00	0.00	646.89	0.00	646.89
200-9012	AFJROTC	6,215.06	0.00	1,050.00	355.78	3,987.04	3,278.02	620.72	2,657.30
200-9013	LJHS Student Council	8,833.40	0.00	0.00	207.08	207.08	8,626.32	42.92	8,583.40
200-9016	LHS Student Council	40,671.67	0.00	33,754.39	163.04	30,464.40	43,961.66	1,763.35	42,198.31
200-9017	LJHS Warrior Pride Yearbook	15,397.71	0.00	2,477.11	0.00	42.84	17,831.98	0.00	17,831.98
200-9025	Key Club	1,859.26	0.00	495.00	0.00	416.00	1,938.26	0.00	1,938.26
200-9027	LHS Outdoor Adventure Club	1,900.62	0.00	0.00	0.00	0.00	1,900.62	0.00	1,900.62
200-9029	LHS Yearbook	38,711.12	350.00	15,150.00	0.00	13,652.56	40,208.56	2,331.68	37,876.88

Full Account Code	Description	Initial Cash	MTD Received   1	FYTD Received 1	MTD Expended	FYTD Expended	Fund Balance	Encumbrance	Jnencumbered Balance
200-9030	LJHS Spear Club	\$ 1,486.77	\$ 0.00	\$ 0.00	\$ 0.00	\$ 0.00	\$ 1,486.77	\$ 300.00	\$ 1,186.77
200-9032	LHS Ecology Club	393.22	0.00	0.00	0.00	0.00	393.22	0.00	393.22
200-9035	LJHS Drama Club	31,380.62	0.00	6,161.12	0.00	9,607.00	27,934.74	0.00	27,934.74
200-9037	LJHS Renaissance Academic Success	0.00	134.70	134.70	0.00	426.50	(291.80)	296.34	(588.14)
200-9038	LHS Intramurals	210.27	0.00	0.00	0.00	0.00	210.27	0.00	210.27
200-9040	Daylight Prom	2,596.77	0.00	0.00	0.00	0.00	2,596.77	0.00	2,596.77
200-9045	LJHS Science Club	536.85	0.00	0.00	0.00	0.00	536.85	0.00	536.85
200-9046	LHS Gender Sexuality Alliance (GSA)	887.10	0.00	0.00	0.00	0.00	887.10	0.00	887.10
200-9047	LJHS Builders' Club	22.50	0.00	0.00	0.00	0.00	22.50	0.00	22.50
200-9050	LJHS Pop Culture Club	247.86	0.00	0.00	0.00	0.00	247.86	0.00	247.86
200-9051	LHS Beverage Cart	414.04	315.00	315.00	56.95	56.95	672.09	543.05	129.04
200-9054	LHS Hope Squad	1,102.20	0.00	0.00	0.00	145.20	957.00	50.00	907.00
200-9055	LJHS WarZone	568.30	0.00	0.00	0.00	0.00	568.30	0.00	568.30
200-9056	LHS Class of 2024	3,671.82	0.00	0.00	0.00	0.00	3,671.82	2,300.00	1,371.82
200-9057	LHS Class of 2025	5,270.59	0.00	270.00	0.00	541.26	4,999.33	2,178.87	2,820.46
200-9058	Berry Student Council	422.40	0.00	0.00	0.00	0.00	422.40	0.00	422.40
200-9059	LHS Class of 2026	1,463.66	0.00	2,779.00	0.00	373.50	3,869.16	0.00	3,869.16
200-9060	LHS Maroon Makers	60.00	0.00	0.00	0.00	0.00	60.00	0.00	60.00
200-9061	LHS Class of 2027	873.75	0.00	790.00	0.00	577.70	1,086.05	0.00	1,086.05
200-9062	LHS Class of 2028	0.00	0.00	1,325.00	0.00	900.00	425.00	0.00	425.00
200-9063	LHS Business Academy	0.00	0.00	1,914.23	171.61	861.36	1,052.87	108.25	944.62
300-9401	Varsity Winter Guard	3,995.22	2,455.00	12,041.00	5,046.10	10,354.28	5,681.94	1,331.87	4,350.07
300-9402	Junior Varsity Winter Guard	2,740.57	1,120.00	5,600.00	1,429.92	3,969.43	4,371.14	11.24	4,359.90
300-9404	LHS Drumline	5,100.34	4,807.50	9,760.00	3,983.34	10,013.84	4,846.50	340.15	4,506.35
300-9406	Orchestra	5,327.68	0.00	14,131.00	0.00	3,301.58	16,157.10	6,778.71	9,378.39
300-9500	LHS Athletic Department	19,094.32	17,046.63	257,858.42	25,128.55	246,381.57	30,571.17	96,261.36	(65,690.19)
300-9505	LHS Captain's Council	419.16	0.00	0.00	0.00	0.00	419.16	0.00	419.16
300-9506	Boys Club Volleyball	6,757.67	0.00	160.00	0.00	0.00	6,917.67	1,800.00	5,117.67
300-9513	Indoor Track & Field	1,731.00	1,440.00	3,180.00	669.00	2,669.00	2,242.00	1,171.90	1,070.10
300-9514	LJHS Athletic Department	12,496.04	3,389.00	27,551.97	2,551.73	33,380.76	6,667.25	8,803.06	(2,135.81)
300-9515	LJHS Athletic Concessions	855.08	0.00	0.00	0.00	855.08	0.00	0.00	0.00
300-9516	LHS Dance Team	842.01	0.00	0.00	0.00	899.70	(57.69)	0.00	(57.69)
300-9517	LHS Warrior Stack	8,595.67	0.00	0.00	2,100.00	3,117.60	5,478.07	0.00	5,478.07
300-9993	LHS Baseball Team - Historical Society	7,549.70	4,193.73	6,453.37	0.00	7,218.75	6,784.32	0.00	6,784.32
401-9024	St. Francis Auxiliary Services FY24	73,633.15	0.00	0.00	138.91	29,402.49	44,230.66	27,237.73	16,992.93
401-9025	St. Francis Auxiliary Services FY25	0.00	655.27	82,144.33	7,947.36	36,805.20	45,339.13	0.00	45,339.13
401-9124	Lebanon United Methodist	9,075.84	0.00	0.00	0.00	3,327.68	5,748.16	497.09	5,251.07

Nindergarten FY24	Full Account Code	Description	Initial Cash	MTD Received	FYTD Received	MTD Expended	FYTD Expended	Fund Balance	Encumbrance	Unencumbered Balance
P725		Kindergarten FY24			,			,		
101-222	401-9125		\$ 0.00	\$ 73.27	\$ 4,768.44	\$ 70.66	\$ 503.21	\$ 4,265.23	\$ 237.64	\$ 4,027.59
1949  125    Colonia Christian Auxiliary   1940  1945  194	401-9224	Lebanon Christian Auxiliary	102,373.44	0.00	0.00	2,324.87	55,567.96	46,805.48	5,168.25	41,637.23
St.1-9025   FY 24 Network Subsidy   9.705.24   0.00   0.00   0.00   0.00   0.00   3.524   0.00   3.534   0.00   3.534   0.00   3.534   0.00   3.534   0.00   3.534   0.00   3.534   0.00   3.534   0.00   3.534   0.00   3.534   0.00   3.534   0.00   3.534   0.00   3.534   0.00   3.534   0.00   0.	401-9225	Lebanon Christian Auxiliary	0.00	485.29	225,259.88	32,014.76	205,760.21	19,499.67	6.46	19,493.21
467-9020   Sudent Wellness and Success   93,976.81   0.00   0.00   0.00   0.00   11,361.25   0.00	451-9024		9,705.24	0.00	0.00	0.00	9,700.00	5.24	0.00	5.24
Purple	451-9025	FY 25 Network Subsidy	0.00	0.00	5,000.00	0.00	8,833.00	(3,833.00)	0.00	(3,833.00)
Page-9020   School Safety Grant OH BWC FY   0.00   0.00   35,979.60   0.00   35,979.60   0.00   0.	467-9020		93,976.81	0.00	0.00	6,333.65	62,522.01	31,454.80	0.00	31,454.80
199-9124   Parent Mentor Grant FY 24   (15.42)   0.00   4,899.09   0.00   4,836.75   0.00	499-9020		11,361.25	0.00	0.00	0.00	11,361.25	0.00	0.00	0.00
499-9125         Parent Mentor Grant FY 25         0.00         9,852.24         13,337.31         2,557.82         14,632.28         (1,294.97)         0.00         (1,294.97)           499-92124         Skills Trainer Project Grant FY25         0.00         5,360.73         5,360.73         5,360.73         1,712.46         (6,360.73)         0.00         6,360.73         0.00         5,360.73         5,360.73         5,360.73         1,712.46         (6,360.73)         0.00         30,000.00         6,360.73         0.00         30,000.00         30,000.00         30,000.00         30,000.00         30,000.00         6,00         30,000.00         0.00         30,000.00         0.00         30,000.00         0.00         30,000.00         0.00         0.00         0.00         2,744.69         0.00	499-9025		0.00	0.00	35,979.60	0.00	35,979.60	0.00	0.00	0.00
Skills Trainer Project Grant FY24   (11,400.00)   0.00   11,400.00   0	499-9124	Parent Mentor Grant FY 24	(15.42)	0.00	4,899.09	0.00	4,883.67	0.00	0.00	0.00
Skills Trainer Project Grant FY25	499-9125	Parent Mentor Grant FY 25	0.00	9,852.24	13,337.31	2,557.82	14,632.28	(1,294.97)	0.00	(1,294.97)
499-9424         OH Attorney General School Law Enfor Technology Grant FY24         30,000.00         0.00         0.00         22,744.69         0.00         0.00         22,744.69         0.00         0.00         22,744.69         0.00         0.00         22,744.69         0.00         0.00         0.00         20,00         0.0	499-9224	Skills Trainer Project Grant FY24	(11,400.00)	0.00	11,400.00	0.00	0.00	0.00	0.00	0.00
Enfort Technology Grant FY24	499-9225	Skills Trainer Project Grant FY25	0.00	5,360.73	5,360.73	5,360.73	10,721.46	(5,360.73)	0.00	(5,360.73)
Page-9524   OH Attorney General School   22,744.69   0.00   0.0	499-9424	OH Attorney General School_Law Enfor Technology Grant FY24	30,000.00	0.00	0.00	0.00	0.00	30,000.00	0.00	30,000.00
507-9123         ESSER ARP Grant Funds (COVID)         0.00         74,402.61         0.00         74,402.61         0.00         0.00         0.00           516-9024         IDEA, PART B FY 24         (79,346.53)         0.00         241,135.69         (100.00)         235,462.52         (73,673.36)         0.00         (73,673.36)           516-9025         IDEA, PART B FY 25         0.00         0.00         0.00         101,268.71         515,673.05         (515,673.05)         2,012.33         (517,685.38)           536-9025         Title I Supplemental School Improbulus Are included an	499-9524	OH Attorney General School	22,744.69	0.00	0.00	0.00	22,744.69	0.00	0.00	0.00
516-9024         IDEA, PART B FY 24         (79,346.53)         0.00         241,135.69         (100.00)         235,462.52         (73,673.36)         0.00         (73,673.36)           516-9025         IDEA, PART B FY 25         0.00         0.00         101,268.71         515,673.05         (515,673.05)         2,012.33         (517,685.38)           536-9025         Title I Supplemental School Improblemant School Improble	507-9123	ESSER ARP Grant Funds (COVID)	0.00	0.00	74,402.61	0.00	74,402.61	0.00	0.00	0.00
536-9025         Title Supplemental School Impr - Stimulus A         0.00         0.00         0.00         0.00         0.00         95,500.00         95,500.00         95,500.00         95,500.00         95,500.00         95,500.00         95,500.00         95,500.00         95,500.00         95,500.00         95,500.00         95,500.00         95,500.00         95,500.00         95,500.00         90,00	516-9024		(79,346.53)	0.00	241,135.69	(100.00)	235,462.52	(73,673.36)	0.00	(73,673.36)
Stimulus A   Title III, LEP FY 24   (360.38)   0.00   1,873.85   0.00   1,513.47   0.00   0	516-9025	IDEA, PART B FY 25	0.00	0.00	0.00	101,268.71	515,673.05	(515,673.05)	2,012.33	(517,685.38)
551-9025         Title III, LEP FY 25         0.00         0.00         0.00         832.66         9,749.36         (9,749.36)         3,000.00         (12,749.36)           572-9024         TITLE I FY 24         (98,207.01)         0.00         243,777.11         0.00         175,727.21         (30,157.11)         1.40         (30,158.51)           572-9025         TITLE I FY 25         0.00         0.00         41,688.95         85,687.26         370,303.82         (328,614.87)         4,657.98         (333,272.85)           572-9125         Expanding Opportunities Grant FY25         0.00         0.00         0.00         42,141.87         (42,141.87)         6.86         (42,148.73)           584-9024         Title IV-A Student Support & (24,000.00)         0.00         31,609.53         0.00         7,609.53         0.00         0.00         0.00           584-9024         Title IV-A Student Support & (24,000.00)         0.00         0.00         0.00         1,311.69         (1,311.69)         26,900.00         0.00           587-9024         IDEA, Early Childhood Education FY 24         0.00         0.00         3,784.66         30,661.66         (30,661.66)         0.00         0.00           590-9024         TITLE II-A FY 24         0.00         0.00 <td>536-9025</td> <td></td> <td>0.00</td> <td>0.00</td> <td>0.00</td> <td>0.00</td> <td>0.00</td> <td>0.00</td> <td>95,500.00</td> <td>(95,500.00)</td>	536-9025		0.00	0.00	0.00	0.00	0.00	0.00	95,500.00	(95,500.00)
572-9024         TITLE I FY 24         (98,207.01)         0.00         243,777.11         0.00         175,727.21         (30,157.11)         1.40         (30,158.51)           572-9025         TITLE I FY 25         0.00         0.00         41,688.95         85,687.26         370,303.82         (328,614.87)         4,657.98         (333,272.85)           572-9125         Expanding Opportunities Grant FY25         0.00         0.00         0.00         0.00         42,141.87         (42,141.87)         6.86         (42,148.73)           584-9024         Title IV-A Student Support & (24,000.00)         0.00         0.00         0.00         7,609.53         0.00         0.00         0.00           584-9025         Title IV-A Student Support & (24,000.00)         0.00         0.00         0.00         1,311.69         (1,311.69)         26,900.00         (28,211.69)           587-9024         IDEA, Early Childhood Education FY 24         0.00         0.00         3,784.66         30,661.66         (30,661.66)         0.00         0.00         0.00           590-9024         TITLE II-A FY 24         0.00         0.00         20,097.21         0.00         20,097.21         0.00         0.00         0.00         0.00           590-9025         TITLE II-A FY	551-9024	Title III, LEP FY 24	(360.38)	0.00	1,873.85	0.00	1,513.47	0.00	0.00	0.00
572-9025         TITLE I FY 25         0.00         0.00         41,688.95         85,687.26         370,303.82         (328,614.87)         4,657.98         (333,272.85)           572-9125         Expanding Opportunities Grant FY25         0.00         0.00         0.00         0.00         42,141.87         (42,141.87)         6.86         (42,148.73)           584-9024         Title IV-A Student Support & (24,000.00)         0.00         31,609.53         0.00         7,609.53         0.00         0.00         0.00           584-9025         Title IV-A Student Support & 0.00         0.00         0.00         0.00         1,311.69         (1,311.69)         26,900.00         (28,211.69)           587-9024         IDEA, Early Childhood Education FY 24         0.00         0.00         3,784.66         30,661.66         (30,661.66)         0.00	551-9025	Title III, LEP FY 25	0.00	0.00	0.00	832.66	9,749.36	(9,749.36)	3,000.00	(12,749.36)
572-9125         Expanding Opportunities Grant FY25         0.00         0.00         0.00         42,141.87         (42,141.87)         6.86         (42,148.73)           584-9024         Title IV-A Student Support & (24,000.00)         0.00         31,609.53         0.00         7,609.53         0.00         0.00         0.00           584-9025         Title IV-A Student Support & 0.00         0.00         0.00         1,311.69         (1,311.69)         26,900.00         (28,211.69)           587-9024         IDEA, Early Childhood Education FY 24         0.00         1,788.55         0.00 <td>572-9024</td> <td>TITLE I FY 24</td> <td>(98,207.01)</td> <td>0.00</td> <td>243,777.11</td> <td>0.00</td> <td>175,727.21</td> <td>(30,157.11)</td> <td>1.40</td> <td>(30,158.51)</td>	572-9024	TITLE I FY 24	(98,207.01)	0.00	243,777.11	0.00	175,727.21	(30,157.11)	1.40	(30,158.51)
FY25  584-9024 Title IV-A Student Support & (24,000.00) 0.00 31,609.53 0.00 7,609.53 0.00 0.00 0.00 0.00 0.00   Acad. Enrich.  584-9025 Title IV-A Student Support & 0.00 0.00 0.00 0.00 1,311.69 (1,311.69) 26,900.00 (28,211.69)   Acad. Enrich.  587-9024 IDEA, Early Childhood Education (1,788.55) 0.00 0.00 0.00 0.00 0.00 0.00 0.00	572-9025	TITLE I FY 25	0.00	0.00	41,688.95	85,687.26	370,303.82	(328,614.87)	4,657.98	(333,272.85)
Acad. Enrich.  584-9025 Title IV-A Student Support & 0.00 0.00 0.00 0.00 1,311.69 (1,311.69) 26,900.00 (28,211.69) Acad. Enrich.  587-9024 IDEA, Early Childhood Education (1,788.55) 0.00 0.00 0.00 0.00 0.00 0.00 0.00	572-9125		0.00	0.00	0.00	0.00	42,141.87	(42,141.87)	6.86	(42,148.73)
Acad. Enrich.  587-9024 IDEA, Early Childhood Education (1,788.55) 0.00 1,788.55 0.00 0.00 0.00 0.00 0.00 0.00 0.00	584-9024		(24,000.00)	0.00	31,609.53	0.00	7,609.53	0.00	0.00	0.00
FY 24  587-9025 IDEA, Early Childhood Education 0.00 0.00 0.00 3,784.66 30,661.66 (30,661.66) 0.00 (30,661.66) FY 25  590-9024 TITLE II-A FY 24 0.00 0.00 20,097.21 0.00 20,097.21 0.00 0.00 0.00 0.00 0.00 0.00 0.00 0	584-9025	Title IV-A Student Support &	0.00	0.00	0.00	0.00	1,311.69	(1,311.69)	26,900.00	(28,211.69)
587-9025       IDEA, Early Childhood Education FY 25       0.00       0.00       0.00       3,784.66       30,661.66       (30,661.66)       0.00       (30,661.66)         590-9024       TITLE II-A FY 24       0.00       0.00       20,097.21       0.00       20,097.21       0.00       0.00       0.00         590-9025       TITLE II-A FY 25       0.00       0.00       41,688.95       0.00       41,688.95       0.00       0.00       0.00	587-9024		(1,788.55)	0.00	1,788.55	0.00	0.00	0.00	0.00	0.00
590-9024       TITLE II-A FY 24       0.00       0.00       20,097.21       0.00       20,097.21       0.00       0.00       0.00         590-9025       TITLE II-A FY 25       0.00       41,688.95       0.00       41,688.95       0.00       0.00       0.00       0.00	587-9025	IDEA, Early Childhood Education	0.00	0.00	0.00	3,784.66	30,661.66	(30,661.66)	0.00	(30,661.66)
590-9025 TITLE II-A FY 25 0.00 0.00 41,688.95 0.00 41,688.95 0.00 0.00 0.00	590-9024		0.00	0.00	20,097.21	0.00	20,097.21	0.00	0.00	0.00
·					•		•			
		School Safety Grant OFCC FY23			•		•			

\$ \$ \$ 5,638,536.18 54,878,290.52 32,043,307.58 \$ \$ 2,418,319.68 \$ \$ 7,410,739.31 43,325,691.38 43,595,906.72 **Grand Total** 26,404,771.40

**Start Date: 1/1/25 End Date: 1/31/25** 

#### LEBANON CITY SCHOOL DISTRICT

Reference Number	Check Number Type	Date Name	Vendor # Status	Reconcile Date Void Date	Amount
51643	0 ACCOUNTS_PAYA 1/13 BLE	3/2025 HEATHERWOODE GOLF CLUB	810361 VOID	1/13/2025	\$ 19.14
51513	193071 ACCOUNTS_PAYA 1/2/ BLE		20330 RECONCILED	1/31/2025	266.20
51527	193072 ACCOUNTS_PAYA 1/2/ BLE		20395 RECONCILED	1/31/2025	325.00
51507	193073 ACCOUNTS_PAYA 1/2/ BLE	/2025 BROOKS; MARGARET JO	20992 RECONCILED	1/31/2025	26.32
51506	193074 ACCOUNTS_PAYA 1/2/ BLE		21110 RECONCILED	1/31/2025	59,644.18
51489	193075 ACCOUNTS_PAYA 1/2/ BLE	/2025 CDW GOVERNMENT INC.	30015 RECONCILED	1/31/2025	12,216.86
51522	193076 ACCOUNTS_PAYA 1/2/ BLE	/2025 CALLAHAN; RANDY	30048 RECONCILED	1/31/2025	20.10
51560	193077 ACCOUNTS_PAYA 1/2/ BLE		30470 RECONCILED	1/31/2025	18.85
51500	193078 ACCOUNTS_PAYA 1/2/ BLE		31230 RECONCILED	1/31/2025	651.99
51547	193079 ACCOUNTS_PAYA 1/2/ BLE		40055 RECONCILED	1/31/2025	20.84
51548	193080 ACCOUNTS_PAYA 1/2/ BLE	/2025 DELL MARKETING L.P.	40323 RECONCILED	1/31/2025	1,612.73
51499	193081 ACCOUNTS_PAYA 1/2/ BLE		70449 RECONCILED	1/31/2025	8,218.94
51526	193082 ACCOUNTS_PAYA 1/2/ BLE		70530 RECONCILED	1/31/2025	340.99
51555	193083 ACCOUNTS_PAYA 1/2/ BLE	/2025 HAMILTON COUNTY ESC	80138 RECONCILED	1/31/2025	15,375.00
51568	193084 ACCOUNTS_PAYA 1/2/ BLE		80790 RECONCILED	1/31/2025	625.00
51494	193085 ACCOUNTS_PAYA 1/2/ BLE		80907 RECONCILED	1/31/2025	897.03
51525	193086 ACCOUNTS_PAYA 1/2/ BLE		110140 RECONCILED	1/31/2025	185.00
51542	193087 ACCOUNTS_PAYA 1/2/ BLE		121078 RECONCILED	1/31/2025	15.20
51567	193088 ACCOUNTS_PAYA 1/2/ BLE	-	121138 RECONCILED	1/31/2025	370.00
51534	193089 ACCOUNTS_PAYA 1/2/ BLE	/2025 MCHENRY; SHERI	130745 RECONCILED	1/31/2025	36.72
51511	193090 ACCOUNTS_PAYA 1/2/ BLE		131033 RECONCILED	1/31/2025	150.00
51530	193091 ACCOUNTS_PAYA 1/2/ BLE		131480 RECONCILED	1/31/2025	7,321.37
51574	193092 ACCOUNTS_PAYA 1/2/	/2025 MONTGOMERY	131520 RECONCILED	1/31/2025	3,300.00

**Start Date: 1/1/25 End Date: 1/31/25** 

#### LEBANON CITY SCHOOL DISTRICT

Reference Number Chec	ck Number Type Date	Name	Vendor # Status	Reconcile Date Void Date	Amount
	BLE	COUNTY			
51545	193093 ACCOUNTS_PAYA  1/2/2025 BLE	PALMER; LORI	160043 OUTSTANDING		\$ 48.82
51492	193094 ACCOUNTS_PAYA 1/2/2025 BLE	PHILLIPS SUPPLY CO.	160320 RECONCILED	1/31/2025	11,658.35
51572	193095 ACCOUNTS_PAYA 1/2/2025 BLE	PRIEST; KATHLEEN	160659 RECONCILED	1/31/2025	25.40
51501	193096 ACCOUNTS_PAYA 1/2/2025 BLE	RYDALCH; JANIS	180840 RECONCILED	1/31/2025	54.24
51563	193097 ACCOUNTS_PAYA 1/2/2025 BLE	GREENE; CASEY	190500 RECONCILED	1/31/2025	159.52
51550	193098 ACCOUNTS_PAYA 1/2/2025 BLE	CAPITAL ONE	220900 RECONCILED	1/31/2025	39.22
51490	193099 ACCOUNTS_PAYA 1/2/2025 BLE	WALT LUTI TIRE INC.	230070 RECONCILED	1/31/2025	59.60
51558	193100 ACCOUNTS_PAYA 1/2/2025 BLE	WARREN COUNTY ESC	230196 RECONCILED	1/31/2025	6,404.00
51565	193101 ACCOUNTS_PAYA 1/2/2025 BLE	ROWE: AMY	511041 RECONCILED	1/31/2025	61.68
51518	193102 ACCOUNTS_PAYA 1/2/2025 BLE	WILSON; BRYAN P	560285 OUTSTANDING		80.00
51559	193103 ACCOUNTS_PAYA 1/2/2025 BLE	WILSON; ROBERT	560286 RECONCILED	1/31/2025	80.00
51573	193104 ACCOUNTS_PAYA 1/2/2025 BLE	BUSKIRK; ROBYN	610032 RECONCILED	1/31/2025	43.17
51493	193105 ACCOUNTS_PAYA 1/2/2025 BLE	TURPIN; LIBBY	611221 RECONCILED	1/31/2025	719.94
51495	193106 ACCOUNTS_PAYA 1/2/2025 BLE	SPENCE: ANNA MARATOS	676001 RECONCILED	1/31/2025	52.72
51503	193107 ACCOUNTS_PAYA 1/2/2025 BLE	UNIVERSITY OF DAYTON	801812 RECONCILED	1/31/2025	200.00
51544	193108 ACCOUNTS_PAYA 1/2/2025 BLE	HENRY SCHEIN INC.	801880 RECONCILED	1/31/2025	23.71
51538	193109 ACCOUNTS_PAYA 1/2/2025 BLE	LHS AFTER-PROM COMMITTEE	802013 OUTSTANDING		166.00
51497	193110 ACCOUNTS_PAYA 1/2/2025 BLE	J.W. PEPPER & SON INC.	802092 RECONCILED	1/31/2025	88.00
51554	193111 ACCOUNTS_PAYA 1/2/2025 BLE	SWANSON, JEFF	802165 RECONCILED	1/31/2025	271.00
51521	193112 ACCOUNTS_PAYA 1/2/2025 BLE	Ace Hardware W.C.	802545 RECONCILED	1/31/2025	35.99
51532	193113 ACCOUNTS_PAYA 1/2/2025 BLE	SEAN WILSON	802566 OUTSTANDING		80.00
51557	193114 ACCOUNTS_PAYA 1/2/2025 BLE	CUMMINGS, KELLY	803538 RECONCILED	1/31/2025	93.75
51487	193115 ACCOUNTS_PAYA 1/2/2025 BLE	TARR, LAUREN	803572 RECONCILED	1/31/2025	31.72

**Start Date: 1/1/25 End Date: 1/31/25** 

#### LEBANON CITY SCHOOL DISTRICT

Reference Number	Check Number Type	Date Name	Vendor # Status	Reconcile Date Void Date	Amount
51498	193116 ACCOUNTS_PAYA 1/2, BLE	/2025 W.R. HACKETT INC.	T, 804035 RECONCILED	1/31/2025	\$ 1,291.30
51517	193117 ACCOUNTS_PAYA 1/2, BLE		ONI 804878 RECONCILED	1/31/2025	120.00
51491	193118 ACCOUNTS_PAYA 1/2		804961 RECONCILED	1/31/2025	15.75
51536	BLE 193119 ACCOUNTS_PAYA 1/2,	ALISHA /2025 FERRERO, BU	TCH 805418 RECONCILED	1/31/2025	11.60
51531	BLE 193120 ACCOUNTS_PAYA 1/2		805532 RECONCILED	1/31/2025	2,354.90
51551	BLE 193121 ACCOUNTS_PAYA 1/2	PLUMBING IN /2025 BAND SHOPPE		1/31/2025	233.10
51529	BLE 193122 ACCOUNTS_PAYA 1/2,	/2025 NYE; TARA	806488 RECONCILED	1/31/2025	53.12
51543	BLE 193123 ACCOUNTS_PAYA 1/2	/2025 GRALER; MAR	GO 806489 OUTSTANDING		84.26
51505	BLE 193124 ACCOUNTS_PAYA 1/2,	/2025 HODGES;	806523 RECONCILED	1/31/2025	49.48
51516	BLE 193125 ACCOUNTS_PAYA 1/2,	KRISTEN /2025 REBER, KIM	806648 OUTSTANDING		78.17
51566	BLE 193126 ACCOUNTS_PAYA 1/2,	/2025 HILEN, JAMIE	806814 RECONCILED	1/31/2025	1,000.00
51520	BLE 193127 ACCOUNTS_PAYA  1/2,		806880 RECONCILED	1/31/2025	862.00
51562	BLE 193128 ACCOUNTS_PAYA  1/2,	CORPORATION /2025 GIBSON; CHEI		1/31/2025	217.90
51556	BLE 193129 ACCOUNTS_PAYA  1/2, BLE	TECHNOLOGY	807187 RECONCILED	1/31/2025	9,001.00
51539	193130 ACCOUNTS_PAYA 1/2	GROUP LLC /2025 SILCOX; DAVE	807279 RECONCILED	1/31/2025	45.14
51549	BLE 193131 ACCOUNTS_PAYA 1/2,	/2025 HESTER; SARA	AH 807427 RECONCILED	1/31/2025	43.38
51552	BLE 193132 ACCOUNTS_PAYA 1/2,	/2025 MCHALE, ERY	N 807451 RECONCILED	1/31/2025	25.26
51528	BLE 193133 ACCOUNTS_PAYA 1/2,	/2025 BRENNAN, CH	IRIS 807511 RECONCILED	1/31/2025	25.48
51535	BLE 193134 ACCOUNTS_PAYA 1/2,		OX 807724 RECONCILED	1/31/2025	1,044.90
51496	BLE 193135 ACCOUNTS_PAYA 1/2,		807828 RECONCILED	1/31/2025	8.22
51571	BLE 193136 ACCOUNTS_PAYA 1/2,	PATRICIA /2025 FLINT; AMY	808116 RECONCILED	1/31/2025	13.56
51524	BLE 193137 ACCOUNTS_PAYA 1/2,	/2025 LEARN21	808480 RECONCILED	1/31/2025	1,500.00
51502	BLE 193138 ACCOUNTS_PAYA 1/2, BLE	/2025 AMAZON CAPITAL SERVICES	808695 RECONCILED	1/31/2025	1,957.43

**Start Date: 1/1/25 End Date: 1/31/25** 

#### LEBANON CITY SCHOOL DISTRICT

Reference Number	Check Number Type	Date	Name	Vendor # Status	Reconcile Date Void Date	Amount
51515	193139 ACCOUNTS_PAYA 1 BLE	1/2/2025	SOUTHERN OHIO PIZZA INC	808724 RECONCILED	1/31/2025	\$ 1,242.00
51514	193140 ACCOUNTS_PAYA 1 BLE	1/2/2025	EVERYDAY SPEECH LLC	809390 RECONCILED	1/31/2025	485.20
51508	193141 ACCOUNTS_PAYA 1 BLE	1/2/2025	ALCOR SUPPLY COMPANY	809425 RECONCILED	1/31/2025	2,200.25
51523	193142 ACCOUNTS_PAYA 1 BLE	1/2/2025	Davidson; Jill	809517 RECONCILED	1/31/2025	110.00
51553	193143 ACCOUNTS_PAYA 1 BLE	1/2/2025	U.S. SPORTSMEN'S ALLIANCE	809559 RECONCILED	1/31/2025	2,025.00
51519	193144 ACCOUNTS_PAYA 1 BLE	1/2/2025	WORLD FUEL SERVICES INC.	809664 RECONCILED	1/31/2025	19,895.88
51510	193145 ACCOUNTS_PAYA 1 BLE	1/2/2025	HADDIX; GINGER	809701 RECONCILED	1/31/2025	13.50
51564	193146 ACCOUNTS_PAYA 1 BLE	1/2/2025	ROBERT REYNOLDS	809929 RECONCILED	1/31/2025	98.40
51561	193147 ACCOUNTS_PAYA 1 BLE	1/2/2025	HEATHER FRANKS	810054 RECONCILED	1/31/2025	19.41
51541	193148 ACCOUNTS_PAYA 1 BLE	1/2/2025	BRAIZLEE PRICE	810133 RECONCILED	1/31/2025	50.00
51570	193149 ACCOUNTS_PAYA 1 BLE	1/2/2025	JENIFER MOORHEAD	810334 RECONCILED	1/31/2025	13.68
51537	193150 ACCOUNTS_PAYA 1 BLE	1/2/2025	SCOTT BARNHIZER	810398 OUTSTANDING		50.00
51569	193151 ACCOUNTS_PAYA 1 BLE	1/2/2025	CMTA, INC	810472 RECONCILED	1/31/2025	1,500.00
51509	193152 ACCOUNTS_PAYA 1 BLE	1/2/2025	T-MOBILE	810498 RECONCILED	1/31/2025	1,672.65
51546	193153 ACCOUNTS_PAYA 1 BLE	1/2/2025	TOUCHMATH ACQUISITION LLC	810620 RECONCILED	1/31/2025	2,832.00
51488	193154 ACCOUNTS_PAYA 1 BLE	1/2/2025	ELIZABETH DEUER	810638 RECONCILED	1/31/2025	8.20
51575	193155 ACCOUNTS_PAYA 1 BLE	1/2/2025	AUDREY McCLURE	810654 RECONCILED	1/31/2025	57.28
51540	193156 ACCOUNTS_PAYA 1 BLE	1/2/2025	TREVOR BOTTLES	810668 RECONCILED	1/31/2025	100.00
51512	193157 ACCOUNTS_PAYA 1 BLE	1/2/2025	TIM SHORT CDJR AND TIM	810726 RECONCILED	1/31/2025	49,430.00
51504	193158 ACCOUNTS_PAYA 1 BLE	1/2/2025	JAYNE CHOATE	810741 RECONCILED	1/31/2025	106.56
51533	193159 ACCOUNTS_PAYA 1 BLE	1/2/2025	ZOE CONDE	810750 OUTSTANDING		40.00
51611	193172 ACCOUNTS_PAYA 1 BLE	1/9/2025	INSTITUTE FOR EDUCATIONAL	20236 RECONCILED	1/31/2025	325.00
51597	193173 ACCOUNTS_PAYA 1 BLE	1/9/2025	BLICK ART MATERIALS	20520 RECONCILED	1/31/2025	278.72

**Start Date: 1/1/25 End Date: 1/31/25** 

#### LEBANON CITY SCHOOL DISTRICT

Reference Number	Check Number Type	Date Name	Vendor # Status	Reconcile Date Void Date	Amount
51607	193174 ACCOUNTS_PAYA 1/9, BLE	/2025 BUTLER; SCOT	Γ 21137 RECONCILED	1/31/2025	\$ 31.26
51588	193175 ACCOUNTS_PAYA 1/9, BLE	/2025 CEDARVILLE UNIVERSITY	30293 RECONCILED	1/31/2025	1,278.35
51605	193176 ACCOUNTS_PAYA 1/9, BLE		30760 RECONCILED	1/31/2025	7,108.69
51586	193177 ACCOUNTS_PAYA 1/9, BLE		30840 RECONCILED	1/31/2025	59,341.50
51618	193178 ACCOUNTS_PAYA 1/9, BLE		31487 RECONCILED	1/31/2025	150.96
51610	193179 ACCOUNTS_PAYA 1/9, BLE		50555 RECONCILED	1/31/2025	18.00
51630	193180 ACCOUNTS_PAYA 1/9, BLE	/2025 ENNIS BRITTOI CO, LPA	N 50660 RECONCILED	1/31/2025	2,650.90
51599	193181 ACCOUNTS_PAYA 1/9, BLE		60280 RECONCILED	1/31/2025	316.60
51614	193182 ACCOUNTS_PAYA 1/9, BLE		80138 RECONCILED	1/31/2025	15,566.25
51584	193183 ACCOUNTS_PAYA 1/9, BLE		110545 RECONCILED	1/31/2025	199.12
51612	193184 ACCOUNTS_PAYA 1/9, BLE	/2025 MONTGOMERY COUNTY	131520 RECONCILED	1/31/2025	6,384.00
51601	193185 ACCOUNTS_PAYA 1/9, BLE		150112 RECONCILED	1/31/2025	280.00
51613	193186 ACCOUNTS_PAYA 1/9, BLE	/2025 PHILLIPS SUPP CO.	LY 160320 RECONCILED	1/31/2025	995.36
51616	193187 ACCOUNTS_PAYA 1/9, BLE		160466 RECONCILED	1/31/2025	1,905.00
51629	193188 ACCOUNTS_PAYA 1/9, BLE		TH 190388 RECONCILED	1/31/2025	1,199.72
51621	193189 ACCOUNTS_PAYA 1/9, BLE		E 190415 RECONCILED	1/31/2025	57.00
51593	193190 ACCOUNTS_PAYA 1/9, BLE		200392 RECONCILED	1/31/2025	375.00
51592	193191 ACCOUNTS_PAYA 1/9, BLE		220900 RECONCILED	1/31/2025	820.50
51622	193192 ACCOUNTS_PAYA 1/9, BLE	/2025 OSBA	610088 RECONCILED	1/31/2025	795.00
51627	193193 ACCOUNTS_PAYA 1/9, BLE	/2025 SPENCE: ANNA MARATOS	676001 RECONCILED	1/31/2025	38.72
51591	193194 ACCOUNTS_PAYA 1/9, BLE		801868 RECONCILED	1/31/2025	33.03
51590	193195 ACCOUNTS_PAYA 1/9, BLE	/2025 PRO-ED INC.	801957 RECONCILED	1/31/2025	444.10
51589	193196 ACCOUNTS_PAYA 1/9, BLE	J.W. PEPPER & SON INC.	802092 RECONCILED	1/31/2025	264.90
51603	193197 ACCOUNTS_PAYA 1/9		802356 RECONCILED 5 of 19	1/31/2025	22,548.00

**Start Date: 1/1/25 End Date: 1/31/25** 

#### LEBANON CITY SCHOOL DISTRICT

Reference Number	Check Number Type Date	Name	Vendor # Status	Reconcile Date Void Date	Amount
	BLE	ELECTRIC			
51595	193198 ACCOUNTS_PAYA 1/9/2025 BLE	Ace Hardware W.C.	802545 OUTSTANDING		\$ 114.39
51606	193199 ACCOUNTS_PAYA 1/9/2025 BLE	STAPLES BUSINESS ADVANTAGE	804156 RECONCILED	1/31/2025	90.51
51626	193200 ACCOUNTS_PAYA 1/9/2025 BLE	GRAINGER	804685 RECONCILED	1/31/2025	281.40
51628	193201 ACCOUNTS_PAYA 1/9/2025 BLE	JULIAN & GRUBE INC.	805378 RECONCILED	1/31/2025	2,200.00
51609	193202 ACCOUNTS_PAYA 1/9/2025 BLE	MITCHELL'S PLUMBING INC.	805532 RECONCILED	1/31/2025	250.00
51585	193203 ACCOUNTS_PAYA 1/9/2025 BLE	CHARD SNYDER & ASSOCIATES	806236 RECONCILED	1/31/2025	4,176.50
51632	193204 ACCOUNTS_PAYA 1/9/2025 BLE	HTG	807157 RECONCILED	1/31/2025	1,380.00
51600	193205 ACCOUNTS_PAYA 1/9/2025 BLE	BOSDELL: EMILY	807346 RECONCILED	1/31/2025	48.58
51623	193206 ACCOUNTS_PAYA 1/9/2025 BLE	POWER SCHOOL GROUP, LLC	807445 RECONCILED	1/31/2025	1,040.96
51617	193207 ACCOUNTS_PAYA 1/9/2025 BLE	SUNRISE COOPERATIVE INC.	807482 RECONCILED	1/31/2025	165.44
51633	193208 ACCOUNTS_PAYA 1/9/2025 BLE	A BOOK COMPANY, LLC	807922 RECONCILED	1/31/2025	595.68
51602	193209 ACCOUNTS_PAYA 1/9/2025 BLE	FARNHAM EQUIPMENT CO	808101 RECONCILED	1/31/2025	4,092.00
51608	193210 ACCOUNTS_PAYA 1/9/2025 BLE	SCHOOLSIN	808547 RECONCILED	1/31/2025	17,196.74
51587	193211 ACCOUNTS_PAYA 1/9/2025 BLE	AMAZON CAPITAL SERVICES	808695 RECONCILED	1/31/2025	4,272.65
51624	193212 ACCOUNTS_PAYA 1/9/2025 BLE	CINCINNATI CENTER FOR AUTISM	808734 RECONCILED	1/31/2025	17,772.72
51636	193213 ACCOUNTS_PAYA  1/9/2025 BLE	Buchert; Jamie	808958 RECONCILED	1/31/2025	88.78
51620	193214 ACCOUNTS_PAYA  1/9/2025 BLE	WORLD FUEL SERVICES INC.	809664 RECONCILED	1/31/2025	21,205.42
51598	193215 ACCOUNTS_PAYA  1/9/2025 BLE	CIVICPLUS LLC	809676 RECONCILED	1/31/2025	4,051.69
51634	193216 ACCOUNTS_PAYA 1/9/2025 BLE	BALAGUER- CATALA; VICTOR	809933 RECONCILED	1/31/2025	35.64
51604	193217 ACCOUNTS_PAYA 1/9/2025 BLE	IMAGINE LEARNING LLC	810208 RECONCILED	1/31/2025	2,640.00
51596	193218 ACCOUNTS_PAYA 1/9/2025 BLE	ELIZABETH ROEHL	810251 RECONCILED	1/31/2025	40.44
51615	193219 ACCOUNTS_PAYA 1/9/2025	SYNCED UP	810311 RECONCILED of 19	1/31/2025	813.00

**Start Date: 1/1/25 End Date: 1/31/25** 

#### LEBANON CITY SCHOOL DISTRICT

Reference Number	Check Number Type Date	Name	Vendor # Status	Reconcile Date Void Date	Amount
	BLE	PRODUCTS, LLC			
51594	193220 ACCOUNTS_PAYA  1/9/2025 BLE	TIMECLOCK PLUS, LLC	810466 RECONCILED	1/31/2025	\$ 18,167.60
51631	193221 ACCOUNTS_PAYA 1/9/2025 BLE	SHARED RESOURCE CENTER	810563 RECONCILED	1/31/2025	3,272.28
51625	193222 ACCOUNTS_PAYA  1/9/2025 BLE	ALTAFIBER	810592 RECONCILED	1/31/2025	1,941.68
51635	193223 ACCOUNTS_PAYA  1/9/2025 BLE	ALTAFIBER - 1942943	810626 RECONCILED	1/31/2025	78.95
51619	193224 ACCOUNTS_PAYA 1/9/2025 BLE	COOLANTS PLUS INC	810700 RECONCILED	1/31/2025	8,800.00
51763	193225 ACCOUNTS_PAYA 1/16/2025 BLE	APPLE INC.	10920 RECONCILED	1/31/2025	208.00
51728	193226 ACCOUNTS_PAYA 1/16/2025 BLE	BETHESDA HEALTHCARE INC.	20453 RECONCILED	1/31/2025	387.00
51693	193227 ACCOUNTS_PAYA  1/16/2025 BLE	BSN SPORTS , LLC	20920 RECONCILED	1/31/2025	200.00
51690	193228 ACCOUNTS_PAYA 1/16/2025 BLE	CDW GOVERNMENT INC.	30015 RECONCILED	1/31/2025	767.28
51695	193229 ACCOUNTS_PAYA  1/16/2025 BLE	CASE TOWING LLC	30202 RECONCILED	1/31/2025	200.00
51726	193230 ACCOUNTS_PAYA 1/16/2025 BLE	CEDARVILLE UNIVERSITY	30293 RECONCILED	1/31/2025	178.27
51720	193231 ACCOUNTS_PAYA 1/16/2025 BLE	DUKE ENERGY PAYMENT PROCESSING	30760 RECONCILED	1/31/2025	3,552.16
51704	193232 ACCOUNTS_PAYA  1/16/2025 BLE	CINTAS	30810 RECONCILED	1/31/2025	261.02
51762	193233 ACCOUNTS_PAYA 1/16/2025 BLE	THE CITY OF LEBANON	30841 RECONCILED	1/31/2025	24,231.68
51700	193234 ACCOUNTS_PAYA 1/16/2025 BLE	CREECH'S	31579 RECONCILED	1/31/2025	596.00
51659	193235 ACCOUNTS_PAYA 1/16/2025 BLE	CULLIGAN OF FAIRBORN	31760 RECONCILED	1/31/2025	158.02
51754	193236 ACCOUNTS_PAYA 1/16/2025 BLE	DELL MARKETING L.P.	40323 RECONCILED	1/31/2025	237.53
51730	193237 ACCOUNTS_PAYA 1/16/2025 BLE	ECOLAB INC.	50175 RECONCILED	1/31/2025	114.28
51755	193238 ACCOUNTS_PAYA 1/16/2025 BLE	U.S. BANK	50555 RECONCILED	1/31/2025	1,262.38
51678	193239 ACCOUNTS_PAYA 1/16/2025 BLE	FLINN SCIENTIFIC, INC.	60300 RECONCILED	1/31/2025	1,680.05
51679	193240 ACCOUNTS_PAYA 1/16/2025 BLE	GORDON FOOD SERVICE	70449 RECONCILED	1/31/2025	2,269.65
51738	193241 ACCOUNTS_PAYA 1/16/2025	HAL LEONARD	80055 RECONCILED	1/31/2025	119.00

**Start Date: 1/1/25 End Date: 1/31/25** 

#### LEBANON CITY SCHOOL DISTRICT

Reference Number (	Check Number Type Date	Name	Vendor # Status	Reconcile Date Void Date	Amount
	BLE	CORPORATION			
51708	193242 ACCOUNTS_PAYA 1/16/2025 BLE	HAMILTON COUNTY ESC	80138 RECONCILED	1/31/2025	\$ 47,375.50
51685	193243 ACCOUNTS_PAYA 1/16/2025 BLE	HOME DEPOT CREDIT SERVICES	80907 RECONCILED	1/31/2025	270.06
51778	193244 ACCOUNTS_PAYA  1/16/2025 BLE	KLETZLY; BETH	110410 RECONCILED	1/31/2025	22.50
51703	193245 ACCOUNTS_PAYA 1/16/2025 BLE	KOCH REFRIGERATION CO.	110442 RECONCILED	1/31/2025	1,456.61
51650	193246 ACCOUNTS_PAYA  1/16/2025 BLE	KROGER CO.	110545 RECONCILED	1/31/2025	539.45
51680	193247 ACCOUNTS_PAYA 1/16/2025 BLE	KROGER CO.	110545 RECONCILED	1/31/2025	358.37
51682	193248 ACCOUNTS_PAYA  1/16/2025 BLE	KOI AUTO PARTS	120430 RECONCILED	1/31/2025	470.44
51654	193249 ACCOUNTS_PAYA  1/16/2025 BLE	LEBANON AREA CHAMBER	120435 RECONCILED	1/31/2025	275.00
51709	193250 ACCOUNTS_PAYA  1/16/2025 BLE	THE CITY OF LEBANON	120492 RECONCILED	1/31/2025	3,150.00
51671	193251 ACCOUNTS_PAYA 1/16/2025 BLE	LEBANON HIGH SCHOOL	120630 RECONCILED	1/31/2025	974.06
51753	193252 ACCOUNTS_PAYA 1/16/2025 BLE	LOWE'S	121095 RECONCILED	1/31/2025	13.26
51699	193253 ACCOUNTS_PAYA 1/16/2025 BLE	CONNER; LAURA	130074 RECONCILED	1/31/2025	44.95
51717	193254 ACCOUNTS_PAYA 1/16/2025 BLE	MINUTEMAN PRESS	131320 RECONCILED	1/31/2025	169.75
51656	193255 ACCOUNTS_PAYA 1/16/2025 BLE	MOBILCOMM INC.	131456 RECONCILED	1/31/2025	43,554.92
51721	193256 ACCOUNTS_PAYA  1/16/2025 BLE	MODERN OFFICE METHODS	131480 RECONCILED	1/31/2025	8,060.65
51689	193257 ACCOUNTS_PAYA 1/16/2025 BLE	MUSIC THEATRE INTERNATIONAL	131725 RECONCILED	1/31/2025	2,885.00
51706	193258 ACCOUNTS_PAYA 1/16/2025 BLE	NASSP	140283 RECONCILED	1/31/2025	333.99
51742	193259 ACCOUNTS_PAYA 1/16/2025 BLE	O.A.S.B.O.	150112 RECONCILED	1/31/2025	495.00
51741	193260 ACCOUNTS_PAYA 1/16/2025 BLE	OEDSA	150118 OUTSTANDING		300.00
51655	193261 ACCOUNTS_PAYA 1/16/2025 BLE	PHILLIPS SUPPLY CO.	160320 RECONCILED	1/31/2025	1,801.40
51752	193262 ACCOUNTS_PAYA 1/16/2025 BLE	SCHOOL NURSE SUPPLY INC.	190415 RECONCILED	1/31/2025	12.95
51768	193263 ACCOUNTS_PAYA 1/16/2025 BLE	GREENE; CASEY	190500 RECONCILED	1/31/2025	25.00

**Start Date: 1/1/25 End Date: 1/31/25** 

#### LEBANON CITY SCHOOL DISTRICT

Reference Number	Check Number Type D	ate Name	Vendor # Status	Reconcile Date Void Date	Amount
51675	193264 ACCOUNTS_PAYA 1/16/20 BLE	25 SILCO FIRE & SECURITY	191013 RECONCILED	1/31/2025	\$ 681.45
51727	193265 ACCOUNTS_PAYA 1/16/20 BLE		191837 RECONCILED	1/31/2025	3,816.00
51676	193266 ACCOUNTS_PAYA 1/16/20 BLE		220162 RECONCILED	1/31/2025	218.36
51692	193267 ACCOUNTS_PAYA 1/16/20 BLE		220900 RECONCILED	1/31/2025	1,874.68
51661	193268 ACCOUNTS_PAYA 1/16/20 BLE	025 WALSH, MICHAEL	220955 RECONCILED	1/31/2025	149.99
51725	193269 ACCOUNTS_PAYA 1/16/20 BLE		230070 RECONCILED	1/31/2025	121.92
51651	193270 ACCOUNTS_PAYA 1/16/20 BLE		230196 RECONCILED	1/31/2025	944,159.55
51710	193271 ACCOUNTS_PAYA 1/16/20 BLE		230597 RECONCILED	1/31/2025	1,914.90
51713	193272 ACCOUNTS_PAYA  1/16/20 BLE		611221 RECONCILED	1/31/2025	245.20
51672	193273 ACCOUNTS_PAYA 1/16/20 BLE	HF GROUP; LLC	802001 RECONCILED	1/31/2025	38.46
51652	193274 ACCOUNTS_PAYA 1/16/20 BLE	25 LHS AFTER-PROM COMMITTEE	802013 OUTSTANDING		393.80
51658	193275 ACCOUNTS_PAYA 1/16/20 BLE		802092 RECONCILED	1/31/2025	187.79
51673	193276 ACCOUNTS_PAYA 1/16/20 BLE		802150 RECONCILED	1/31/2025	298.08
51668	193277 ACCOUNTS_PAYA 1/16/20 BLE		802356 OUTSTANDING		4,584.00
51694	193278 ACCOUNTS_PAYA 1/16/20 BLE	25 LAMINATING USA LLC	802402 OUTSTANDING		1,231.72
51711	193279 ACCOUNTS_PAYA  1/16/20 BLE	25 Ace Hardware W.C.	802545 OUTSTANDING		76.32
51719	193280 ACCOUNTS_PAYA 1/16/20 BLE	ROSS LOCAL SCHOOL DISTRICT	802578 RECONCILED	1/31/2025	250.00
51714	193281 ACCOUNTS_PAYA 1/16/20 BLE		803345 RECONCILED	1/31/2025	757.75
51769	193282 ACCOUNTS_PAYA 1/16/20 BLE	JS LANGUAGES LLC	803721 RECONCILED	1/31/2025	1,735.80
51697	193283 ACCOUNTS_PAYA 1/16/20 BLE		804036 RECONCILED	1/31/2025	523.53
51702	193284 ACCOUNTS_PAYA 1/16/20 BLE	25 SAFETY-KLEEN SYSTEMS INC.	804198 RECONCILED	1/31/2025	398.05
51746	193285 ACCOUNTS_PAYA 1/16/20 BLE		804199 RECONCILED	1/31/2025	1,982.39
51688	193286 ACCOUNTS_PAYA 1/16/20		804212 OUTSTANDING		120.00

**Start Date: 1/1/25 End Date: 1/31/25** 

### LEBANON CITY SCHOOL DISTRICT

Reference Number Ch	neck Number Type Date	Name	Vendor # Status	Reconcile Date Void Date	Amount
	BLE	EXCELLENCE			
51751	193287 ACCOUNTS_PAYA 1/16/2025 BLE	Lebanon's Christmas for Tots	804458 RECONCILED	1/31/2025	\$ 185.00
51662	193288 ACCOUNTS_PAYA 1/16/2025 BLE		804648 RECONCILED	1/31/2025	59,964.93
51731	193289 ACCOUNTS_PAYA 1/16/2025 BLE	GRAINGER	804685 RECONCILED	1/31/2025	558.20
51664	193290 ACCOUNTS_PAYA 1/16/2025 BLE	RUMPKE OF OHIO INC.	804873 RECONCILED	1/31/2025	1,682.74
51736	193291 ACCOUNTS_PAYA 1/16/2025 BLE		804945 RECONCILED	1/31/2025	803.28
51669	193292 ACCOUNTS_PAYA 1/16/2025 BLE		805272 RECONCILED	1/31/2025	2,422.27
51765	193293 ACCOUNTS_PAYA 1/16/2025 BLE		805335 RECONCILED	1/31/2025	77,683.00
51745	193294 ACCOUNTS_PAYA 1/16/2025 BLE		805382 RECONCILED	1/31/2025	46.25
51750	193295 ACCOUNTS_PAYA 1/16/2025 BLE	WAYNE OVERHEAD DOOR SALES	805426 RECONCILED	1/31/2025	1,546.00
51776	193296 ACCOUNTS_PAYA 1/16/2025 BLE		805512 RECONCILED	1/31/2025	235.00
51667	193297 ACCOUNTS_PAYA 1/16/2025 BLE		805582 OUTSTANDING		1,717.45
51670	193298 ACCOUNTS_PAYA 1/16/2025 BLE		805667 RECONCILED	1/31/2025	3,538.96
51723	193299 ACCOUNTS_PAYA  1/16/2025 BLE	MAXIM HEALTHCARE	805953 RECONCILED	1/31/2025	5,320.00
51681	193300 ACCOUNTS_PAYA 1/16/2025 BLE	VERIZON WIRELESS	806436 RECONCILED	1/31/2025	1,357.67
51743	193301 ACCOUNTS_PAYA  1/16/2025 BLE	MIL-BAR PLASTICS INC.	806826 RECONCILED	1/31/2025	27.32
51739	193302 ACCOUNTS_PAYA 1/16/2025 BLE		806880 RECONCILED	1/31/2025	1,745.00
51705	193303 ACCOUNTS_PAYA 1/16/2025 BLE		807081 RECONCILED	1/31/2025	669.54
51724	193304 ACCOUNTS_PAYA 1/16/2025 BLE		807157 RECONCILED	1/31/2025	1,715.27
51716	193305 ACCOUNTS_PAYA 1/16/2025 BLE	BOSDELL: EMILY	807346 RECONCILED	1/31/2025	81.26
51683	193306 ACCOUNTS_PAYA 1/16/2025 BLE	SUNRISE COOPERATIVE INC.	807482 RECONCILED	1/31/2025	331.68
51772	193307 ACCOUNTS_PAYA 1/16/2025	SOUTHWEST	807625 RECONCILED	1/31/2025	280.00

**Start Date: 1/1/25 End Date: 1/31/25** 

### LEBANON CITY SCHOOL DISTRICT

Reference Number Che	ck Number Type Date	Name	Vendor # Status	Reconcile Date Void Date	Amount
	BLE	CLASSIC SWIM MEET			
51757	193308 ACCOUNTS_PAYA 1/16/2025 BLE	BEST DRIVE LLC	807700 RECONCILED	1/31/2025	\$ 5,199.00
51734	193309 ACCOUNTS_PAYA 1/16/2025 BLE	WILSON; RONNIE	807842 RECONCILED	1/31/2025	224.98
51777	193310 ACCOUNTS_PAYA 1/16/2025 BLE	FRAMBES; ANITA	808009 RECONCILED	1/31/2025	195.00
51756	193311 ACCOUNTS_PAYA 1/16/2025 BLE	KOENIG EQUIPMENT	808194 RECONCILED	1/31/2025	23.29
51653	193312 ACCOUNTS_PAYA 1/16/2025 BLE	OHIO CAT	808222 RECONCILED	1/31/2025	6,839.07
51774	193313 ACCOUNTS_PAYA 1/16/2025 BLE	PREMIER OCCUPATIONAL HEALTH	808251 RECONCILED	1/31/2025	1,136.20
51722	193314 ACCOUNTS_PAYA 1/16/2025 BLE	AGParts Worldwide	808482 RECONCILED	1/31/2025	1,042.25
51701	193315 ACCOUNTS_PAYA 1/16/2025 BLE	O'REILLY AUTO PARTS	808521 RECONCILED	1/31/2025	268.36
51686	193316 ACCOUNTS_PAYA 1/16/2025 BLE	COMMERCIAL PARTS & SERVICE	808635 RECONCILED	1/31/2025	1,909.86
51663	193317 ACCOUNTS_PAYA 1/16/2025 BLE	AMAZON CAPITAL SERVICES	808695 RECONCILED	1/31/2025	5,961.34
51691	193318 ACCOUNTS_PAYA 1/16/2025 BLE	SOUTHEASTERN CAREER APPAREL	808704 RECONCILED	1/31/2025	1,923.86
51657	193319 ACCOUNTS_PAYA 1/16/2025 BLE	SOUTHWEST OHIO COUNCIL	808737 RECONCILED	1/31/2025	14,387.85
51749	193320 ACCOUNTS_PAYA 1/16/2025 BLE	UNIVERSAL ENVIRONMENTA L	808916 RECONCILED	1/31/2025	100.00
51715	193321 ACCOUNTS_PAYA 1/16/2025 BLE	REITER DAIRY	809091 RECONCILED	1/31/2025	468.13
51747	193322 ACCOUNTS_PAYA 1/16/2025 BLE	AFFORDABLE LANGUAGE SERVICES	809194 RECONCILED	1/31/2025	51.65
51660	193323 ACCOUNTS_PAYA 1/16/2025 BLE	ROBERTS; AREN	809341 RECONCILED	1/31/2025	300.00
51766	193324 ACCOUNTS_PAYA 1/16/2025 BLE	KING; JAKE	809399 RECONCILED	1/31/2025	260.00
51674	193325 ACCOUNTS_PAYA 1/16/2025 BLE	ALCOR SUPPLY COMPANY	809425 RECONCILED	1/31/2025	44.75
51744	193326 ACCOUNTS_PAYA 1/16/2025 BLE	THE LOCKER ROOM	809440 RECONCILED	1/31/2025	2,925.00
51759	193327 ACCOUNTS_PAYA 1/16/2025 BLE	TRESONA MULTIMEDIA; LLC	809558 RECONCILED	1/31/2025	360.00
-		11 .	of 10		

**Start Date: 1/1/25 End Date: 1/31/25** 

### LEBANON CITY SCHOOL DISTRICT

Amount	Reconcile Date Void Date	ndor # Status	Name	ck Number Type Date	eference Number Che
\$ 57.90		809652 OUTSTANDING	BOYER; AMY	193328 ACCOUNTS_PAYA  1/16/2025 BLE	51729
58.10	1/31/2025	809754 RECONCILED	MARTIN; LISA	193329 ACCOUNTS_PAYA  1/16/2025 BLE	51665
495.83	1/31/2025	809884 RECONCILED	CINCINNATI OCCUPATIONAL THERAPY INSTITUTE	193330 ACCOUNTS_PAYA 1/16/2025 BLE	51698
6,909.00	1/31/2025	809940 RECONCILED	THE CHILDREN'S HOME OF CINCINNATI OHIO	193331 ACCOUNTS_PAYA 1/16/2025 BLE	51771
25,584.75	1/31/2025	809952 RECONCILED	OHIO SCHOLAR TRANSPORT	193332 ACCOUNTS_PAYA 1/16/2025 BLE	51740
4,500.00	1/31/2025	809955 RECONCILED	INSTITUTE FOR MULTI-SENSORY EDUCATION	193333 ACCOUNTS_PAYA 1/16/2025 BLE	51707
19.14		810054 OUTSTANDING	HEATHER FRANKS	193334 ACCOUNTS_PAYA 1/16/2025 BLE	51735
18.72	1/31/2025	810123 RECONCILED	JENNIFER LOESCHE	193335 ACCOUNTS_PAYA 1/16/2025 BLE	51760
1,470.25	1/31/2025	810289 RECONCILED	OFFICE 360	193336 ACCOUNTS_PAYA 1/16/2025 BLE	51696
46.25	1/31/2025	810369 RECONCILED	JEFFREY STOUDT	193337 ACCOUNTS_PAYA 1/16/2025 BLE	51767
152.34	1/31/2025	810510 RECONCILED	AG-PRO OHIO, LLC	193338 ACCOUNTS_PAYA 1/16/2025 BLE	51773
602.56	1/31/2025	810513 RECONCILED	TIRE DISCOUNTERS	193339 ACCOUNTS_PAYA 1/16/2025 BLE	51712
70.66	1/31/2025	810592 RECONCILED	ALTAFIBER	193340 ACCOUNTS_PAYA 1/16/2025 BLE	51764
624.16	1/31/2025	810624 RECONCILED	VESTIS SERVICES, LLC	193341 ACCOUNTS_PAYA 1/16/2025 BLE	51677
171.61	1/31/2025	810683 RECONCILED	CHERYL ZOTTER	193342 ACCOUNTS_PAYA 1/16/2025 BLE	51684
364.85		810684 OUTSTANDING	HARTMAN PUBLISHING INC	193343 ACCOUNTS_PAYA 1/16/2025 BLE	51748
1,653.70		810722 OUTSTANDING	STEVE WEISS MUSIC INC	193344 ACCOUNTS_PAYA 1/16/2025 BLE	51666
5,000.00	1/31/2025	810733 RECONCILED	INSIGHTBOARD OF OHIO, LLC	193345 ACCOUNTS_PAYA 1/16/2025 BLE	51733
60.35	1/31/2025	810737 RECONCILED	ELENCO ELECTRONICS, LLC	193346 ACCOUNTS_PAYA 1/16/2025 BLE	51775
49.95	1/31/2025	810742 RECONCILED	PRENTKE ROMICK COMPANY	193347 ACCOUNTS_PAYA 1/16/2025 BLE	51770
250.00	1/31/2025	810743 RECONCILED	EVAN WILLIS	193348 ACCOUNTS_PAYA 1/16/2025	51687

**Start Date: 1/1/25 End Date: 1/31/25** 

### LEBANON CITY SCHOOL DISTRICT

Reference Number	Check Number Type	Date Name	Vendor # Status	Reconcile Date Void Date	Amount
	BLE				
51718	193349 ACCOUNTS_PAYA  1/16 BLE	/2025 EPIC SPORTS	810744 RECONCILED	1/31/2025	\$ 138.91
51761	193350 ACCOUNTS_PAYA 1/16 BLE	/2025 KAYLEE SWANSON	810746 RECONCILED	1/31/2025	375.00
51779	193351 ACCOUNTS_PAYA 1/16 BLE		810747 RECONCILED	1/31/2025	375.00
51732	193352 ACCOUNTS_PAYA 1/16 BLE		810753 RECONCILED	1/31/2025	640.50
51737	193353 ACCOUNTS_PAYA 1/16 BLE		810758 OUTSTANDING		177.75
51758	193354 ACCOUNTS_PAYA 1/16 BLE	/2025 PAIGE SHRODER	810760 OUTSTANDING		1,000.00
51783	193355 ACCOUNTS_PAYA 1/17 BLE	/2025 BRUMMETT; PAULA	808203 RECONCILED	1/31/2025	383.82
51788	193356 ACCOUNTS_PAYA 1/21 BLE	/2025 G & J PEPSI-COLA BOTTLING	810647 RECONCILED	1/31/2025	2,894.35
51817	193357 ACCOUNTS_PAYA 1/24 BLE		11073 OUTSTANDING		173.00
51873	193358 ACCOUNTS_PAYA 1/24 BLE	/2025 BANK OF NEW YORK MELLON	20110 OUTSTANDING		750.00
51820	193359 ACCOUNTS_PAYA 1/24 BLE		20453 RECONCILED	1/31/2025	856.80
51844	193360 ACCOUNTS_PAYA 1/24 BLE		20520 OUTSTANDING		5.62
51827	193361 ACCOUNTS_PAYA 1/24 BLE		20920 OUTSTANDING		8,296.41
51830	193362 ACCOUNTS_PAYA 1/24 BLE		21110 OUTSTANDING		1,764.24
51831	193363 ACCOUNTS_PAYA 1/24 BLE	/2025 CAROLINA BIOLOGICAL SUPPLY CO.	30187 OUTSTANDING		432.84
51811	193364 ACCOUNTS_PAYA 1/24 BLE		30293 OUTSTANDING		1,278.35
51857	193365 ACCOUNTS_PAYA 1/24 BLE		30303 OUTSTANDING		125.00
51807	193366 ACCOUNTS_PAYA 1/24 BLE		30810 OUTSTANDING		520.93
51838	193367 ACCOUNTS_PAYA 1/24 BLE	/2025 CORPORATE DOCUMENT SOLUTIONS	31381 OUTSTANDING		143.76
51800	193368 ACCOUNTS_PAYA 1/24 BLE		31579 RECONCILED	1/31/2025	8,327.50
51846	193369 ACCOUNTS_PAYA 1/24 BLE	/2025 DELL MARKETING L.P.	40323 OUTSTANDING		204.29
51839	193370 ACCOUNTS_PAYA 1/24	/2025 EDGEWOOD CITY	50180 OUTSTANDING 3 of 19		225.00

**Start Date: 1/1/25 End Date: 1/31/25** 

#### LEBANON CITY SCHOOL DISTRICT

Reference Number Che	ck Number Type Date	Name	Vendor # Status	Reconcile Date Void Date	Amount
	BLE	SCHOOLS			
51804	193371 ACCOUNTS_PAYA  1/24/2025 BLE	U.S. BANK	50555 OUTSTANDING		\$ 3,417.19
51806	193372 ACCOUNTS_PAYA 1/24/2025 BLE	GORDON FOOD SERVICE	70449 OUTSTANDING		22,448.50
51805	193373 ACCOUNTS_PAYA 1/24/2025 BLE	GRALER; MARK	70530 RECONCILED	1/31/2025	40.00
51861	193374 ACCOUNTS_PAYA 1/24/2025 BLE	KOI AUTO PARTS	120430 OUTSTANDING		27.98
51868	193375 ACCOUNTS_PAYA 1/24/2025 BLE	MFAC LLC	129900 OUTSTANDING		1,095.00
51865	193376 ACCOUNTS_PAYA  1/24/2025 BLE	CONNER; LAURA	130074 OUTSTANDING		29.65
51863	193377 ACCOUNTS_PAYA 1/24/2025 BLE	MODERN OFFICE METHODS	131480 RECONCILED	1/31/2025	739.28
51860	193378 ACCOUNTS_PAYA 1/24/2025 BLE	MONTGOMERY COUNTY	131520 OUTSTANDING		3,300.00
51803	193379 ACCOUNTS_PAYA  1/24/2025 BLE	O.A.S.B.O.	150112 OUTSTANDING		545.00
51835	193380 ACCOUNTS_PAYA 1/24/2025 BLE	OEDER; REBECCA	150122 OUTSTANDING		46.25
51834	193381 ACCOUNTS_PAYA 1/24/2025 BLE	ONE STOP PRINTING	150447 OUTSTANDING		923.76
51810	193382 ACCOUNTS_PAYA  1/24/2025 BLE	PHILLIPS SUPPLY CO.	160320 RECONCILED	1/31/2025	8,857.93
51812	193383 ACCOUNTS_PAYA  1/24/2025 BLE	SCHOOL HEALTH CORPORATION	190388 OUTSTANDING		268.82
51833	193384 ACCOUNTS_PAYA 1/24/2025 BLE	STIGLER SUPPLY CO.	191859 OUTSTANDING		229.61
51798	193385 ACCOUNTS_PAYA 1/24/2025 BLE	ST. RITA SCHOOL FOR	191940 RECONCILED	1/31/2025	93,786.00
51825	193386 ACCOUNTS_PAYA 1/24/2025 BLE	TOWNE PEST CONTROL	200392 RECONCILED	1/31/2025	375.00
51832	193387 ACCOUNTS_PAYA 1/24/2025 BLE	CAPITAL ONE	220900 OUTSTANDING		452.26
51869	193388 ACCOUNTS_PAYA  1/24/2025 BLE	LEARNING A-Z	802419 OUTSTANDING		250.00
51867	193389 ACCOUNTS_PAYA 1/24/2025 BLE	ATRIUM MEDICAL CENTER	802725 OUTSTANDING		385.00
51829	193390 ACCOUNTS_PAYA 1/24/2025 BLE	4IMPRINT, INC.	803345 OUTSTANDING		757.75
51816	193391 ACCOUNTS_PAYA 1/24/2025 BLE	KLOSTERMAN BAKING COMPANY	803558 RECONCILED	1/31/2025	1,986.51
51813	193392 ACCOUNTS_PAYA 1/24/2025 BLE	W.R. HACKETT, INC.	804035 RECONCILED	1/31/2025	8,478.85

**Start Date: 1/1/25 End Date: 1/31/25** 

### LEBANON CITY SCHOOL DISTRICT

Reference Number	Check Number Type	Date	Name	Vendor # Status	Reconcile Date Void Date	Amount
51856	193393 ACCOUNTS_PAYA 1 BLE	1/24/2025	ODACS, INC.	804161 RECONCILED	1/31/2025	\$ 400.00
51808	193394 ACCOUNTS_PAYA 1 BLE	1/24/2025	SAFETY-KLEEN SYSTEMS INC.	804198 OUTSTANDING		398.05
51852	193395 ACCOUNTS_PAYA 1 BLE	1/24/2025	IBS OF OHIO RIVER VALLEY	804243 OUTSTANDING		881.70
51854	193396 ACCOUNTS_PAYA 1 BLE	1/24/2025	BUTLER CO. ESC	804648 OUTSTANDING		490.00
51797	193397 ACCOUNTS_PAYA 1 BLE	1/24/2025	HERSHEY CREAMERY COMPANY	804945 OUTSTANDING		810.00
51872	193398 ACCOUNTS_PAYA 1 BLE	1/24/2025	ROTELLO; ALISHA	804961 OUTSTANDING		12.25
51859	193399 ACCOUNTS_PAYA 1 BLE	1/24/2025	K.E. ROSE COMPANY	805944 OUTSTANDING		131.12
51871	193400 ACCOUNTS_PAYA 1 BLE	1/24/2025	FRANK; ANNA	806490 OUTSTANDING		22.43
51809	193401 ACCOUNTS_PAYA 1 BLE	1/24/2025	MUNNINGHOFF, NANCY	806792 RECONCILED	1/31/2025	30.00
51851	193402 ACCOUNTS_PAYA 1 BLE	1/24/2025	CTL CORPORATION	806880 OUTSTANDING		860.00
51874	193403 ACCOUNTS_PAYA 1 BLE	1/24/2025	BOSDELL: EMILY	807346 OUTSTANDING		29.97
51866	193404 ACCOUNTS_PAYA 1 BLE	1/24/2025	HAUER MUSIC	807434 OUTSTANDING		209.00
51843	193405 ACCOUNTS_PAYA 1 BLE	1/24/2025	MANSFIELD OIL COMPANY	807959 RECONCILED	1/31/2025	20,996.50
51796	193406 ACCOUNTS_PAYA 1 BLE	1/24/2025	AMAZON CAPITAL SERVICES	808695 OUTSTANDING		7,382.85
51842	193407 ACCOUNTS_PAYA 1 BLE	1/24/2025	SOUTHERN OHIO PIZZA INC	808724 OUTSTANDING		1,098.00
51824	193408 ACCOUNTS_PAYA 1 BLE	1/24/2025	QBS LLC	808908 OUTSTANDING		2,299.00
51814	193409 ACCOUNTS_PAYA 1 BLE	1/24/2025	REITER DAIRY	809091 OUTSTANDING		2,773.84
51841	193410 ACCOUNTS_PAYA 1 BLE	1/24/2025	Hensley; Carissa	809167 OUTSTANDING		639.43
51819	193411 ACCOUNTS_PAYA 1 BLE	1/24/2025	ALCOR SUPPLY COMPANY	809425 RECONCILED	1/31/2025	2,650.15
51855	193412 ACCOUNTS_PAYA 1 BLE	1/24/2025	S&S SCHOOL BUS SEATS AND PARTS	809582 RECONCILED	1/31/2025	1,050.96
51870	193413 ACCOUNTS_PAYA 1 BLE	1/24/2025	WORLD FUEL SERVICES INC.	809664 OUTSTANDING		2,055.67
51828	193414 ACCOUNTS_PAYA 1 BLE	1/24/2025	FOLLETT CONTENT SOLUTIONS	809666 OUTSTANDING		749.79
			15.4	of 10		

**Start Date: 1/1/25 End Date: 1/31/25** 

### LEBANON CITY SCHOOL DISTRICT

<b>Reference Number</b>	Check Number Type	Date	Name	Vendor # Status	Reconcile Date Void Date	Amount
51858	193415 ACCOUNTS_PAYA BLE	1/24/2025	FRANK'S AUTO BODY INC.	809811 OUTSTANDING		\$ 282.32
51823	193416 ACCOUNTS_PAYA BLE	1/24/2025	KING; CAELAN	809949 OUTSTANDING		230.64
51840	193417 ACCOUNTS_PAYA BLE	1/24/2025	MILLCRAFT PAPER COMPANY	810141 OUTSTANDING		1,380.00
51799	193418 ACCOUNTS_PAYA BLE	1/24/2025	BRICKER GRAYDON LLP	810148 RECONCILED	1/31/2025	2,729.00
51837	193419 ACCOUNTS_PAYA BLE	1/24/2025	OFFICE 360	810289 RECONCILED	1/31/2025	2,060.08
51793	193420 REFUND	1/24/2025	HIREN PATEL	810404 OUTSTANDING	3	137.82
51847	193421 ACCOUNTS_PAYA BLE	1/24/2025	MAXIMUM FREEDOM INC	810477 OUTSTANDING		640.00
51845	193422 ACCOUNTS_PAYA BLE	1/24/2025	T-MOBILE	810498 OUTSTANDING		1,672.65
51822	193423 ACCOUNTS_PAYA BLE	1/24/2025	SHRADER TIRE & OIL INC	810558 OUTSTANDING		8,228.41
51864	193424 ACCOUNTS_PAYA BLE	1/24/2025	SHARED RESOURCE CENTER	810563 OUTSTANDING		3,756.49
51802	193425 ACCOUNTS_PAYA BLE	1/24/2025	ATLANTIC FOODS CORP	810578 RECONCILED	1/31/2025	3,369.08
51826	193426 ACCOUNTS_PAYA BLE		G & J PEPSI-COLA BOTTLING	810647 OUTSTANDING		2,229.65
51801	193427 ACCOUNTS_PAYA BLE	1/24/2025	KAYLA CZYZEWSKI	810689 VOID	1/24/2025	59.90
51821	193428 ACCOUNTS_PAYA BLE	1/24/2025	STEVE WEISS MUSIC INC	810722 OUTSTANDING		403.95
51815	193429 ACCOUNTS_PAYA BLE	1/24/2025	AMY CARPENTER	810736 OUTSTANDING		11.60
51849	193430 ACCOUNTS_PAYA BLE	1/24/2025	WEX INC	810745 OUTSTANDING		1,114.68
51836	193431 ACCOUNTS_PAYA BLE	1/24/2025	AFD SUPPLY, LLC	810748 RECONCILED	1/31/2025	6,116.05
51818	193432 ACCOUNTS_PAYA BLE	1/24/2025	VENDNOVATION, LLC	810753 OUTSTANDING		587.12
51862	193433 ACCOUNTS_PAYA BLE	1/24/2025	MY CLASSIFIED ADS, LLC	810754 OUTSTANDING		600.00
51848	193434 ACCOUNTS_PAYA BLE	1/24/2025	G2 PERFORMANCE, LLC	810755 OUTSTANDING		1,134.39
51792	193435 REFUND	1/24/2025	SAVANNAH MOOTE	810759 OUTSTANDING		250.00
51795	193436 REFUND	1/24/2025	LINDSAY DAVIS	810765 RECONCILED	1/31/2025	40.00
51794		1/24/2025	KERI BROWN	810766 RECONCILED	1/31/2025	40.00
51853	193438 ACCOUNTS_PAYA BLE	1/24/2025	OTTERBEIN UNIVERSITY	810767 OUTSTANDING		600.00
			16.4	of 10		

**Start Date: 1/1/25 End Date: 1/31/25** 

### LEBANON CITY SCHOOL DISTRICT

<b>Reference Number</b>	Check Number Type	Date	Name	Vendor # Status	Reconcile Date Void Date	Amount
51850	193439 ACCOUNTS_PAYA 1 BLE	1/24/2025	SWL	810771 RECONCILED	1/31/2025	\$ 120.00
51877	193440 ACCOUNTS_PAYA 1 BLE	1/24/2025	KAYLA CZYZEWSKI	810689 OUTSTANDING		57.90
51887	193441 ACCOUNTS_PAYA 1 BLE	1/31/2025	BLICK ART MATERIALS	20520 OUTSTANDING		1,246.73
51893	193442 ACCOUNTS_PAYA 1 BLE	1/31/2025	CEDARVILLE UNIVERSITY	30293 OUTSTANDING		208.08
51891	193443 ACCOUNTS_PAYA 1 BLE	1/31/2025	DUKE ENERGY PAYMENT PROCESSING	30760 OUTSTANDING		7,057.69
51911	193444 ACCOUNTS_PAYA 1 BLE	1/31/2025	U.S. BANK	50555 OUTSTANDING		15.96
51901	193445 ACCOUNTS_PAYA 1 BLE	1/31/2025	GORDON FOOD SERVICE	70449 OUTSTANDING		11,684.83
51900	193446 ACCOUNTS_PAYA 1 BLE	1/31/2025	HOME DEPOT CREDIT SERVICES	80907 OUTSTANDING		468.05
51939	193447 ACCOUNTS_PAYA 1 BLE	1/31/2025	KROGER CO.	110545 OUTSTANDING		119.80
51906	193448 ACCOUNTS_PAYA 1 BLE	1/31/2025	LEARNING RESOURCES, INC.	120253 OUTSTANDING		62.93
51908	193449 ACCOUNTS_PAYA 1 BLE	1/31/2025	LOWE'S	121095 OUTSTANDING		32.58
51923	193450 ACCOUNTS_PAYA 1 BLE	1/31/2025	MONTGOMERY COUNTY	131520 OUTSTANDING		5,985.00
51916	193451 ACCOUNTS_PAYA 1 BLE	1/31/2025	O.A.S.B.O.	150112 OUTSTANDING		495.00
51912	193452 ACCOUNTS_PAYA 1 BLE	1/31/2025	CAPITAL ONE	220900 OUTSTANDING		268.72
51922	193453 ACCOUNTS_PAYA 1 BLE	1/31/2025	WALT LUTI TIRE INC.	230070 OUTSTANDING		117.50
51921	193454 ACCOUNTS_PAYA 1 BLE	1/31/2025	WARREN COUNTY ESC	230196 OUTSTANDING		2,083.20
51918	193455 ACCOUNTS_PAYA 1 BLE	1/31/2025	TREASURER OF STATE	520037 OUTSTANDING		561.70
51924	193456 ACCOUNTS_PAYA 1 BLE	1/31/2025	LHS AFTER-PROM COMMITTEE	802013 OUTSTANDING		135.00
51927	193457 ACCOUNTS_PAYA 1 BLE	1/31/2025	J.W. PEPPER & SON INC.	802092 OUTSTANDING		179.56
51934	193458 ACCOUNTS_PAYA 1 BLE	1/31/2025	LINKS; LANCE	802457 OUTSTANDING		420.00
51920	193459 ACCOUNTS_PAYA 1 BLE	1/31/2025	KLOSTERMAN BAKING COMPANY	803558 OUTSTANDING		288.07
51888	193460 ACCOUNTS_PAYA 1 BLE	1/31/2025	W.R. HACKETT, INC.	804035 OUTSTANDING		3,460.30

**Start Date: 1/1/25 End Date: 1/31/25** 

### LEBANON CITY SCHOOL DISTRICT

Reference Number Che	eck Number Type Date	Name	Vendor # Status	Reconcile Date Void Date Amount
51905	193461 ACCOUNTS_PAYA 1/31/2025 BLE	BUTLER CO. ESC	804648 OUTSTANDING	\$ 24,139.20
51886	193462 ACCOUNTS_PAYA 1/31/2025 BLE	INTERSTATE BILLING SERVICE INC	805667 OUTSTANDING	2,683.04
51937	193463 ACCOUNTS_PAYA 1/31/2025 BLE	FIRST ADVANTAGE TAX	807093 OUTSTANDING	240.00
51896	193464 ACCOUNTS_PAYA 1/31/2025 BLE	KENDRICK, LORA	807395 OUTSTANDING	89.43
51914	193465 ACCOUNTS_PAYA 1/31/2025 BLE	BEST DRIVE LLC	807700 OUTSTANDING	3,759.00
51892	193466 ACCOUNTS_PAYA 1/31/2025 BLE	PITNEY BOWES GLOBAL FINANCIAL	807881 OUTSTANDING	1,081.59
51917	193467 ACCOUNTS_PAYA 1/31/2025 BLE	KOENIG EOUIPMENT	808194 OUTSTANDING	50.94
51899	193468 ACCOUNTS_PAYA 1/31/2025 BLE	OHIO CAT	808222 OUTSTANDING	661.32
51925	193469 ACCOUNTS_PAYA 1/31/2025 BLE	PREMIER OCCUPATIONAL HEALTH	808251 OUTSTANDING	1,944.30
51930	193470 ACCOUNTS_PAYA 1/31/2025 BLE	DEBRA-KUEMPEL	808405 OUTSTANDING	1,025.00
51936	193471 ACCOUNTS_PAYA 1/31/2025 BLE	AGParts Worldwide	808482 OUTSTANDING	1,498.40
51913	193472 ACCOUNTS_PAYA 1/31/2025 BLE	O'REILLY AUTO PARTS	808521 OUTSTANDING	100.27
51932	193473 ACCOUNTS_PAYA 1/31/2025 BLE	THE LAMPO GROUP LLC	808633 OUTSTANDING	324.87
51898	193474 ACCOUNTS_PAYA 1/31/2025 BLE	AMAZON CAPITAL SERVICES	808695 OUTSTANDING	2,652.23
51903	193475 ACCOUNTS_PAYA 1/31/2025 BLE	SOUTHERN OHIO PIZZA INC	808724 OUTSTANDING	2,346.74
51885	193476 ACCOUNTS_PAYA 1/31/2025 BLE	SOUTHWEST OHIO COUNCIL	808737 OUTSTANDING	1,537.33
51933	193477 ACCOUNTS_PAYA 1/31/2025 BLE	REITER DAIRY	809091 OUTSTANDING	361.07
51926	193478 ACCOUNTS_PAYA 1/31/2025 BLE	TINDERGLOW LLC	809229 OUTSTANDING	4,000.00
51935	193479 ACCOUNTS_PAYA 1/31/2025 BLE	ROBERTS; AREN	809341 OUTSTANDING	300.00
51902	193480 ACCOUNTS_PAYA 1/31/2025 BLE	ALCOR SUPPLY COMPANY	809425 OUTSTANDING	1,057.80
51904	193481 ACCOUNTS_PAYA 1/31/2025 BLE	FOLLETT CONTENT SOLUTIONS	809666 OUTSTANDING	526.03
51928	193482 ACCOUNTS_PAYA 1/31/2025	NEW PRECISION	809948 OUTSTANDING	54.64

**Start Date: 1/1/25 End Date: 1/31/25** 

#### LEBANON CITY SCHOOL DISTRICT

# **Disbursement Summary Report**

ate Amount	Reconcile Date Void Date	Vendor # Status	Name	Date	Check Number Type	Reference Number
			TECHNOLOGY LLC		BLE	
\$ 25.88		810054 OUTSTANDING	HEATHER FRANKS	1/30/2025	193483 REFUND	51884
20.30		810093 OUTSTANDING	STACEY HOLLINGSWORT H	1/30/2025	193484 REFUND	51875
14.00		810093 OUTSTANDING	STACEY HOLLINGSWORT H	1/30/2025	193485 REFUND	51883
15,842.86		810167 OUTSTANDING	IGS VENTURES, INC		193486 ACCOUNTS_PAYA BLE	51894
1,845.90		810182 OUTSTANDING	GUEST SERVICES, INC.	1/31/2025	193487 ACCOUNTS_PAYA BLE	51931
440.00		810208 OUTSTANDING	IMAGINE LEARNING LLC	1/31/2025	193488 ACCOUNTS_PAYA BLE	51919
138.97		810322 OUTSTANDING	BJOREM SPEECH PUBLICATIONS	1/31/2025	193489 ACCOUNTS_PAYA BLE	51889
715.00		810462 OUTSTANDING	CARR SUPPLY - MONROE	1/31/2025	193490 ACCOUNTS_PAYA BLE	51941
1,995.46		810592 OUTSTANDING	ALTAFIBER	1/31/2025	193491 ACCOUNTS_PAYA BLE	51890
35.39		810626 OUTSTANDING	ALTAFIBER - 1942943	1/31/2025	193492 ACCOUNTS_PAYA BLE	51910
1,003.20		810647 OUTSTANDING	G & J PEPSI-COLA BOTTLING	1/31/2025	193493 ACCOUNTS_PAYA BLE	51895
2,100.00		810685 OUTSTANDING	MATTHEW 18 MINISTRIES	1/31/2025	193494 ACCOUNTS_PAYA BLE	51938
250.00		810743 OUTSTANDING	EVAN WILLIS	1/31/2025	193495 ACCOUNTS_PAYA BLE	51915
375.00		810746 OUTSTANDING	KAYLEE SWANSON	1/31/2025	193496 ACCOUNTS_PAYA BLE	51907
375.00		810747 OUTSTANDING	REBECCA LAMANNA	1/31/2025	193497 ACCOUNTS_PAYA BLE	51909
719.50		810752 OUTSTANDING	NEBRASKA SCIENTIFIC	1/31/2025	193498 ACCOUNTS_PAYA BLE	51897
334.00		810761 OUTSTANDING	VS AMERICA INC	1/31/2025	193499 ACCOUNTS_PAYA BLE	51929
1,000.00		810774 OUTSTANDING	ALISON DENNIS	1/31/2025	193500 ACCOUNTS_PAYA BLE	51940

Grand Total \$ 2,214,707.64

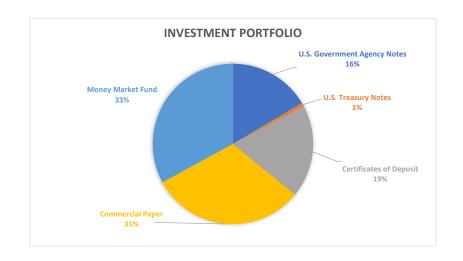
#### Lebanon City School District Investment Report 1/31/2025

						Yield		
			Coupon	Maturity	Purchase	to	Days to	Market
Туре	Issuer	Cost	Rate	Date	Date	Maturity	Maturity	Value
U.S. GOVERNMENT AGENCY NOTES								
FHLM Note (3134GWZV1)	Red Tree Investments	95,000.00	0.65%	10/22/2025	10/23/2020	0.65%	264	91,901.96
FFCB Note (3133EPBJ3)	Red Tree Investments	99,568.00	4.38%	2/23/2026	2/23/2023	4.53%	388	100,081.52
FHLB Note (3130B2TM7)	Red Tree Investments	100,000.00	4.70%	9/10/2029	9/24/2024	4.70%	1,683	99,762.51
FHLB Note (3130B32S1)	Red Tree Investments	99,500.00	4.00%	10/2/2029	10/9/2024	4.11%	1,705	98,548.57
FHLB Note (3130ALKB9)	Red Tree Investments	90,000.00	1.00%	3/17/2026	3/17/2021	0.95%	410	87,296.15
FHLB Bond (3130ALRR7)	Huntington National Bank	1,000,000.00	1.00%	1/15/2026	10/28/2021	1.07%	349	963,350.00
FHLB Consolidated Bond (3130APJZ9)	Huntington National Bank	1,000,000.00	1.20%	10/28/2026	10/25/2021	1.31%	635	942,880.00
FHLB Consolidated Bond (3130APK38)	Huntington National Bank	1,000,000.00	0.88%	6/27/2025	10/22/2021	0.92%	147	979,910.00
FHLM Bond (3134HANE9)	Huntington National Bank	1,000,000.00	3.50%	9/26/2028	9/24/2024	3.63%	1,334	967,970.00
FHLM Bond (3134HAUF8)	Huntington National Bank	1,247,500.00	4.25%	10/23/2029	10/23/2029	4.31%	1,726	1,236,000.00
M.C. TENEACTURE MOTERS								
U.S. TREASURY NOTES	D IT I	70 540 62	4.120/	7/21/2020	2/20/2024	4.270/	1 277	00 002 12
US Treasury Note (91282CHQ7)	Red Tree Investments	79,540.62	4.13%	7/31/2028	3/28/2024	4.27%	1,277	80,003.12
US Treasury Note (9128285M8)	Red Tree Investments	117,923.44	3.13%	11/15/2028	10/3/2024	3.58%	1,384	115,725.00
US Treasury Note (91282CJR3)	Red Tree Investments	98,753.91	3.75%	12/31/2028	1/19/2024	4.03%	1,430	98,628.91
US Treasury Note (91282CJR3)	Red Tree Investments	99,531.25	3.75%	12/31/2028	8/12/2024	3.87%	1,430	98,628.91
US Treasury Note (91282CKD2)	Red Tree Investments	109,772.27	4.25%	2/28/2029	11/19/2024	4.30%	1,489	110,575.78
US Treasury Note (91282CKT7)	Red Tree Investments	114,676.79	4.50%	5/31/2029	5/31/2024	4.56%	1,581	116,882.23
US Treasury Note (91282CEV9)	Red Tree Investments	112,641.60	3.25%	6/30/2029	8/30/2024	3.72%	1,611	110,916.60
US Treasury Note (91282CLC3)	Red Tree Investments	99,366.83	4.00%	7/31/2029	7/31/2024	4.14%	1,642	99,578.12
US Treasury Note (91282CLK5)	Red Tree Investments	109,604.69	3.63%	8/31/2029	9/5/2024	3.70%	1,673	107,808.59
US Treasurer Note (91282CLN9)	Red Tree Investments	99,804.55	3.50%	9/30/2029	9/30/2024	3.54%	1,703	97,414.06
US Treasurer Note (91282CLR0)	Red Tree Investments	99,835.94	4.13%	10/31/2029	11/4/2024	4.16%	1,734	100,148.44
CERTIFICATES OF DEPOSIT								
Certificate of Deposit (15131XFF9)	Red Tree Investments	99,900.00	4.50%	1/31/2025	1/31/2023	4.55%	-	99,944.30
Certificate of Deposit (856285TF8)	Red Tree Investments	247,132.00	1.60%	4/29/2025	4/29/2020	1.67%	88	245,067.20
Certificate of Deposit (02589AF31)	Huntington National Bank	250,000.00	5.00%	9/21/2026	9/15/2023	4.99%	598	253,432.50
Certificate of Deposit (254676AN9)	Huntington National Bank	250,000.00	5.00%	9/21/2026	9/15/2023	4.99%	598	253,432.50
Certificate of Deposit (66476QED6)	Huntington National Bank	250,000.00	5.20%	9/22/2025	9/15/2023	5.20%	234	251,575.00
Certificate of Deposit (8562853P4)	Huntington National Bank	250,000.00	5.25%	9/22/2025	9/15/2023	5.25%	234	251,672.50
Certificate of Deposit (87165H2V1)	Huntington National Bank	250,000.00	5.25%	9/22/2025	9/15/2023	5.25%	234	251,672.50
Money Market (ICS Acct)	Huntington National Bank	4,795,457.18	4.05%	1/31/2025	1/31/2025	4.05%	-	4,795,457.18
COMMERICAL PAPER								
Commerical Paper (06054NRH6)	Red Tree Investments	101,030.01	0.00%	4/17/2025	7/22/2024	5.26%	76	103,143.49
Commerical Paper (62479LST3)	Red Tree Investments	111,032.50	0.00%	5/27/2025	8/30/2024	4.76%	116	112,422.85
Commercial Paper (638783JTT7)	Red Tree Investments	111,429.25	0.00%	6/27/2025	9/30/2024	4.27%	147	111,997.35
Commercial Paper (17327AUE5)	Red Tree Investments	111,545.69	0.00%	7/14/2025	11/13/2024	4.59%	164	111,755.73
Commercial Paper (11070JTR1)	Huntington National Bank	1,241,141.67	0.00%	6/25/2025	10/21/2024	N/A	145	1,242,439.37
Commercial Paper (17277AQS9)	Huntington National Bank	1,614,009.69	0.00%	3/26/2025	8/13/2024	N/A	54	1,635,722.50
Commercial Paper (22533TNQ5)	Huntington National Bank	1,734,159.74	0.00%	1/24/2025	4/29/2024	N/A	(7)	1,787,316.03
Commercial Paper (45685QPJ2)	Huntington National Bank	1,140,776.70	0.00%	2/18/2025	7/17/2024	N/A	18	1,163,023.81
Commercial Paper (45065Q132)  Commercial Paper (55607KNM4)	Huntington National Bank	1,089,541.48	0.00%	1/21/2025	5/20/2024	N/A	(10)	1,117,497.20
Commercial Laper (5500/KINNT)	Tunungon National Dank	1,002,341.40	0.0070	1/21/2023	312012024	1 <b>V</b> /A	(10)	1,117,777.20

Commerical Paper (78O15CR95)	Huntington National Bank	1,253,347.62	0.00%	4/9/2025	7/12/2014	N/A	68	1,278,854.46
Commerical Paper (83368YNR4)	Huntington National Bank	2,217,383.97	0.00%	3/21/2025	6/27/2024	N/A	49	2,267,800.00
Commerical Paper (8923AON74)	Huntington National Bank	1,928,485.34	0.00%	1/7/2025	4/12/2024	N/A	(24)	1,990,163.36
MONEY MARKET FUND								
Money Market (USBMMF)	Red Tree Investments	8,893.69	4.51%	1/31/2025	1/31/2025	4.51%	-	8,893.69
Money Market	Star Ohio General Fund	11,261,604.99	4.86%	1/31/2025	1/31/2025	4.86%	-	11,261,604.99
Money Market	Star Ohio Expendable Trust Scholarships	172,995.08	4.86%	1/31/2025	1/31/2025	4.86%	-	172,995.08
Money Market	Star Ohio Nonexpendable Trust Scholarships	132,414.85	4.86%	1/31/2025	1/31/2025	4.86%	-	132,414.85
Money Market	Star Ohio Construction Retainage	2,602.87	4.86%	1/31/2025	1/31/2025	4.86%	-	2,602.87
Money Market (HCS-020103)	Huntington National Bank	17,205.42	4.20%	1/31/2025	1/31/2025	4.13%	-	17,205.42
Total Portfolio		\$37,515,110						\$37,624,117
Weighted Average Yield and Days to Maturi	ty						_	

1/31/2025

#### TOTALS



### Lebanon City School District Interest Income for Month Ending January 31, 2025

Fund Name	Fund Number	Fund Balance		% of Total Fund Balance	Interest to be Allocated		Interest to Post	
General Fund	001	\$	17,825,510.09	60.28%	\$	217,511.57	\$	131,110.12
Bond Retirement Fund	002	\$	8,377,026.00	28.33%	\$	217,511.57	\$	61,614.67
Lebanon Athletics Facilities PI	003-9008	\$	149,695.74	0.51%	\$	217,511.57	\$	1,101.04
Capital Projects Fund	003-9099	\$	1,247,509.48	4.22%	\$	217,511.57	\$	9,175.68
Construction Fund	004-9000	\$	46,918.38	0.16%	\$	217,511.57	\$	345.09
Food Service Fund	006	\$	563,751.18	1.91%	\$	217,511.57	\$	4,146.50
Classroom Facilities Maint. Fund	034-0000	\$	584,246.42	1.98%	\$	217,511.57	\$	4,297.25
St. Francis Fund	401-90xx	\$	88,915.80	0.30%	\$	217,511.57	\$	653.99
LUMK Fund	401-91xx	\$	9,940.28	0.03%	\$	217,511.57	\$	73.11
Lebanon Christian Fund	401-92xx	\$	65,821.02	0.22%	\$	217,511.57	\$	484.13
Classroom Facilities LFI Share	004-9003	\$	324,393.01	1.10%	\$	217,511.57	\$	2,385.97
Classroom Facilities Fund State Share	010-9900	\$	-	0.00%	\$	217,511.57	\$	_,0 00 0
Classroom Facilities Fund Local Share	010-9901	\$	288,777.99	0.98%	\$	217,511.57	\$	2,124.02
		\$	29,572,505.39	100.00%			\$	217,511.57
								0.00
Expendable Trust Accounts	_							
Administration Scholarship	007-9003	\$	1,862.84	1.07%	\$	669.57	\$	7.15
Dennis Jeffery Scholarship	007-9006	\$	125.50	0.07%	\$	669.57	\$	0.48
Audrey Aileen Kite Scholarship	007-9007	\$	141,956.77	81.39%	\$	669.57	\$	544.94
Jarod Bennett Scholarship	007-9009	\$	622.96	0.36%	\$	669.57	\$	2.39
Donald L. Palmer Scholarship	007-9013	\$	8,620.67	4.94%	\$	669.57	\$	33.09
Diversity/Achievement Scholarship	007-9017	\$	562.52	0.32%	\$	669.57	\$	2.16
Gloria Taylor Memorial Scholarship	007-9019	\$	12,321.50	7.06%	\$	669.57	\$	47.30
LCS Board Scholarship Fund	007-9021	\$	501.20	0.29%	\$	669.57	\$	1.92
Molly McCool Scholarship	007-9100	\$	248.35	0.14%	\$	669.57	\$	0.95
Rosalee Satchell/Domino's Pizza Scholar	007-9101	\$	7,603.85	4.36%	\$	669.57	\$	29.19
		\$	174,426.16	100.00%			\$	669.57
Non-Expendable Trust Accounts								0.00
Louisa Wright Scholarship	008-0000	\$	16,202.85	12.16%	\$	511.62	\$	62.21
Michael Rourke Scholarship	008-9001	\$	3,737.35	2.80%	\$	511.62	\$	14.35
Friends of Academics Scholarship	008-9002	\$	106,548.48	79.97%	\$	511.62	\$	409.12
Ron Lefeber Scholarship	008-9004	\$	6,754.76	5.07%	\$	511.62	\$	25.94
		\$	133,243.44	100.00%			\$	511.62
								0.00
					Gra	and Total Interest	\$	218,692.76